

Receptacle Combinations and MCB Distribution Boxes





CONTENTS

▶▶ E-LINE MULTIBOX

2-3
4-5
6
7
8
9
10-11
12-13
14-17
18-55
59
60
61

► RECEPTACLE COMBINATIONS and MCB DISTRIBUTION BOXES



▶TECHNICAL SPECIFICATIONS

Electrical installation boxes for the purpose of fuse and distribution with E-LINE MULTIBOX series equipped socket combination for factories, construction sites, workshops and working environments;

- · ABS material with special modular structure and IP42 frame
- 230/400V AC operating voltage
- · Various combination option up to maximum 80A.
- 16A, 240V Schuko type socket outlets and CEE standard socket outlets with hinged lid up to 63A-415V
- 13 modules for miniature circuit breaker (MCB) and/or residual current circuit breaker (RCD) device, transparent cover compartment with breakable plate and padlockable
- If requested, the "input module" is addible as an option with neutral trip and in padlock safety switch. Special compartment for use with a miniature circuit breaker (MCB) or cartridge fuse (aM) in the input module with safety switch, 4 modules, with a breakable plate, transparent cover and DIN rail.
- Standard Neutral (N) and earth (PE) busbars with add-on modular structure together with connecting terminals
- Possibility to be used as "MCB and junction box" via terminal module with cover and transparent covered MCB module
- When used as fuse and distribution box, having bottom entry alternative with lots of options suitable for cable output for different functions and along with flush mounted (F/M) and surface mounted (S/M) using options

Area of Use

- · Factories, workshops and industrial areas
- · Construction sites
- · Business Centres and offices
- Warehouses
- · Car Parking Lots
- Common technical areas
- Entire electrical installation areas requiring receptacle combinations and MCB distribution boxes









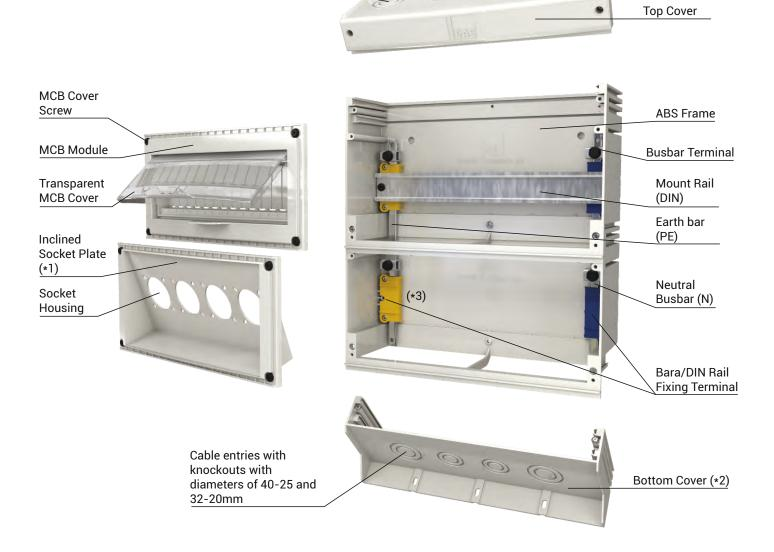


▶► RECEPTACLE COMBINATIONS and MCB DISTRIBUTION BOXES

Cable entries with knockouts with diameters of 40-25 and 32-20mm

▶Overall Specifications

- Multi-purpose modular structure that can be used as receptacle combinations and/or MCB Box (Distribution).
- As a Receptacle Combinations;
 - Empty (16 different options)
 - Socket Mounted (36 different options excluding cabling and components)
 - Manufactured as fully mounted (39 different options including cabling and components). Besides, it is also possible to be manufactured in different options depending on various requirements and demands.
- As a Junction Box;
 - Manufactured as an empty box and DIN rail neutral (N) and earth (PE) busbars are provided as standard on MCB and terminal modules.
 - Five (5) different bottom outlet options are available for cable outlets and different types can be selected for various requirements and demands.




NOTES:

- (*1) Socket plate is manufactured in nine (9) different options and the alternative options are indicated on page 6.
- (*2) Bottom cover is manufactured in five (5) different options and the alternative options are indicated on page 7.
- (*3) When used as MCB box, terminal mounting rail (DIN) is available as standard in the module.



▶▶ RECEPTACLE COMBINATIONS and MCB DISTRIBUTION BOXES



EAE

▶▶ RECEPTACLE COMBINATIONS and MCB DISTRIBUTION BOXES

► Front Cover Options

- Nine (9) different socket mount covers are available for socket mounting.
- When requested, two (2) covered type panel socket (1x16A, 240V, P+N+E) can be incorporated on the socket module frame.







■ 4 Pieces; Covered type (schuko) 16A socket option.

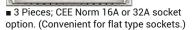






- 1 Piece; CEE Norm 16A or 32A
- 3 Pieces; Covered type (schuko) 16A socket option. (Convenient for flat type sockets.)







4


■ Angled Plate No: 4 (Perforated, inclined type)



- 1 Piece; CEE Norm 16A or 32A
- 1 Piece; CEE Norm 63A socket option. (Convenient for flat type sockets.)



■ Angled Plate No: 5 (Perforated, inclined type)



2 Pieces; CEE Norm 16A socket option. (Convenient for flat type sockets.)



■ Angled Plate No: 6 (Perforated, swash type)



■ 2 Pieces; CEE Norm 16A or 32A socket option. (Convenient for flat type sockets.)



■ Angled Plate No: 7 (Non-perforated, inclined type)



It is possible to open the plug holes required for different kind of needs.



■ Standard Socket Plate (Plosive Flat Type)

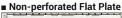


■ 45x45 Modular 220V 16A socket option

Note: The angled (inclined type) plates are suitable for use with the CEE standard version.

■ When used as receptacle combinations and for your empty box requirements; please select the one from above-mentioned "plate" options and state in your order.







■ Terminal module cover

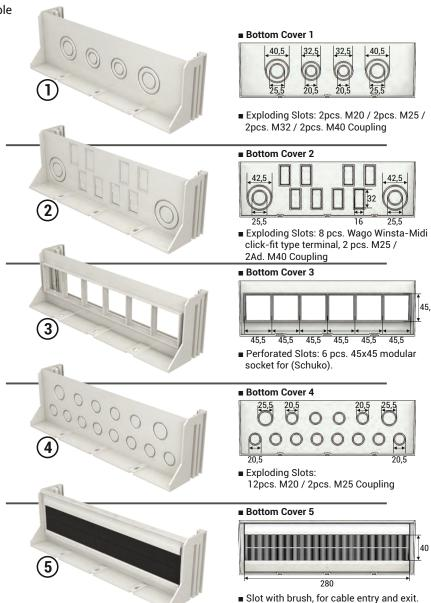


▶▶RECEPTACLE COMBINATIONS and MCB DISTRIBUTION BOXES

▶ Lower Cover Options

Terminal Module

• Five (5) different "bottom cover" are available for MCB (Distribution) box.



■ When used as a MCB (Distribution) box; please select the one from above-mentioned "bottom cover" options and state in your order.





▶ RECEPTACLE COMBINATIONS and MCB DISTRIBUTION BOXES

► Receptacle Combinations – Empty



Product	Socket Plate	Description	Weight (Kg)	Order Code
MB80/B-01	Angled Perforated Plate No: 1	• 4 pcs. (45ø mm Slot)	1,605	3266947



Product	Socket Plate	Description	Weight (Kg)	Order Code
MB80/B-02	Angled Perforated Plate No: 2	1 pc. (60ø mm Slot)3 pcs. (45ø mm Slot)	1,605	3266956



Product	Socket Plate	Description	Weight (Kg)	Order Code
MB80/B-03	Angled Perforated Plate No: 3	• 3 pcs (60ø mm Slot)	1,605	3266965



Product	Socket Plate	Description	Weight (Kg)	Order Code
MB80/B-04	Angled Perforated Plate No: 4	1 pc. (60ø mm Slot)1 pc. (85ø mm Slot)	1,605	3266966



Product	Socket Plate	Description	Weight (Kg)	Order Code
MB80/B-05	Angled Perforated Plate No: 5	• 2 pcs. (85ø mm Slot)	1,605	3266967



Product	Socket Plate	Description	Weight (Kg)	Order Code
MB80/B-06	Angled Perforated Plate No: 6	• 2 pcs. (60ø mm Slot)	1,605	3266986



Product	Socket Plate	Description	Weight (Kg)	Order Code
MB80/B-07	Angled Non-Perforated Plate No: 7	Non-perforated	1,625	3266971



Product	Socket Plate	Description	Weight (Kg)	Order Code
MB80/B-08	Standard Socket Plate No: 8	• 10 pcs. (45x45 mm Plosive)	1,630	3266987

[■]If required, "Main safety switch module" is addible for the socket combination boxes.

[■]Receptacle combinations are manufactured with an option of "bottom cover -1" as a standard.



▶ RECEPTACLE COMBINATIONS and MCB DISTRIBUTION BOXES

► Side Perforated Receptacle Combinations – Empty

۱	
1111	
1	0000

Product	Socket Plate	Description	Weight (Kg)	Order Code
MB80/B-YD-01	Angled Perforated Plate No: 1	• 2 pcs. Lateral Slots (45ø mm) • 4 pcs. (45ø mm Slot)	1,590	3266974



Product	Socket Plate	Description	Weight (Kg)	Order Code
MB80/B-YD-02	Angled Perforated Plate No: 2	2 pcs. Lateral Slots (45ø mm)1 pc. (60ø mm Slot)3 pcs. (45ø mm Slot)	1,590	3266975



Product	Socket Plate	Description	Weight (Kg)	Order Code
MB80/B-YD-03	Angled Perforated Plate No: 3	• 2 pcs. Lateral Slots (45ø mm) • 3 pcs. (60ø mm Slot)	1,590	3266953



Product	Socket Plate	Description	Weight (Kg)	Order Code
MB80/B-YD-04	Angled Perforated Plate No: 4	2 pcs. Lateral Slots (45ø mm)1 pc. (60ø mm Slot)1 pc. (85ø mm Slot)	1,590	3266954



Product	Socket Plate	Description	Weight (Kg)	Order Code
MB80/B-YD-05	Angled Perforated Plate No: 5	2 pcs. Lateral Slots (45ø mm)2 pcs. (85ø mm Slot)	1,590	3266955



Product	Socket Plate	Description	Weight (Kg)	Order Code
MB80/B-YD-06	Angled Perforated Plate No: 6	2 pcs. Lateral Slots (45ø mm)2 pcs. (60ø mm Slot)	1,605	3266988



Product	Socket Plate	Description	Weight (Kg)	Order Code
MB80/B-YD-07	Angled Non-Perforated Plate No: 7	• 2 pcs. Lateral Slots (45ø mm)	1,610	3266973

-		Tim	
1111	[11111	1111	
			ij,

Product	Socket Plate	Description	Weight (Kg)	Order Code
MB80/B-YD-08	Standard Socket Plate No: 8	2 pcs. Lateral Slots (45ø mm)10 pcs. (45x45 mm Plosive)	1,625	3266989

[■]If required, "Main safety switch module" is addible for the socket combination boxes.

[■]Receptacle combinations are manufactured with an option of "bottom cover -1" as a standard.



▶ RECEPTACLE COMBINATIONS and MCB DISTRIBUTION BOXES

►MCB (Distribution) Boxes - Empty



Product	Box Lower Cover	Description	Weight	Order Code
MB80/B-S-01	01	Knock out Slots 2 pcs. M20 / 2 Ad. M25 2 pcs. M32 / 2 pcs. M40 Coupling	1,595	3266949
MB80/B-S-02	02	Knock out Slots 8 pcs. Click-fit Type Terminal, 2 pcs. M25 / 2 pcs. M40 Coupling	1,595	3266968
MB80/B-S-03	03	Perforated Slots 6 pcs. 45x45 Modular Socket (Schuko)	1,585	3266969
MB80/B-S-04	04	Knock out Slots 12 pcs. M20 / 2 pcs. M25 Coupling	1,595	3266970
MB80/B-S-05	05	Slot with Brush (for cable entry-exit)	1,800	3266982











• Bottom Cover 01

• Bottom Cover 02

• Bottom Cover 03

· Bottom Cover 04

• Bottom Cover 05

► Additional Modules - Empty



Product	Additional Socket Module	Description	Weight	Order Code
MB80/B-PM-01	01	4 pcs. (45ø mm Slot)	0,545	3266976
MB80/B-PM-02	02	1 pc. (60ø mm Slot) 3 pcs. (45ø mm Slot)	0,545	3266978
MB80/B-PM-03	03	3 pcs. (60ø mm Slot)	0,545	3266979
MB80/B-PM-04	04	1 pc. (60ø mm Slot) 1 pc. (85ø mm Slot)	0,545	3266980
MB80/B-PM-05	05	2 pcs. (85ø mm Slot)	0,545	3266981
MB80/B-PM-06	06	2 pcs. (60ø mm Slot)	0,545	3266990
MB80/B-PM-07	07	Non-perforated	0,565	3266950
MB80/B-PM-08	08	10 pcs. (45x45 mm Plosive)	0,570	3266991





















- Additional Socket Module 02
- 000

· Additional Socket

Module 03

- Additional Socket Module 04
- 00
- Additional Socket Module 05
- Additional Socket

Module 06

- Additional Socket Module 07
- Additional Socket Module 08

[•] Additional Socket Module 01

[■]Neutral (N) and earth (PE) busbars are included within the scope of additional socket module.

[■]Bottom covers are not included with additional modules.



▶▶RECEPTACLE COMBINATIONS and MCB DISTRIBUTION BOXES

► Additional Modules – Empty

■Input Module With Main Safety Switch

Product	Product Description	Description	Weight (Kg)	Order Code
MB80/B-GM	Input module with main safety switch	MCB Mounting Rail (DIN) Frame and Transparent Cover	0,700	3266985







■Additional MCB Module

Product	Product Description	Description	Weight (Kg)	Order Code
MB80/B-SM	Additional MCB Module	MCB Mounting Rail (DIN) Frame and Transparent Cover	0,735	3266951







■Additional Terminal Module

Product	Product Description	Description	Weight (Kg)	Order Code
MB80/B-KM	Additional Terminal Module	Terminal Mounting Rail (DIN) Rail and Cover	0,635	3266952





- ■Front cover, neutral (N) and groud (PE) busbars are included with main safety switch modules, additional MCB and terminal modules.
- ■Bottom covers are not included with additional modules.



▶ RECEPTACLE COMBINATIONS and MCB DISTRIBUTION BOXES

►Flush Mount Fittings



Product Description	Description	Weight (Kg)	Order Code
Multibox Flush Mount Fittings	With dual Modules	2,800	3126688





Multibox Flush Mount Fittings (With dual Modules)



Product Description	Description	Weight (Kg)	Order Code
Multibox Flush Mount Fittings	With triple Modules	3,500	3126689










▶▶ RECEPTACLE COMBINATIONS and MCB DISTRIBUTION BOXES





▶▶ RECEPTACLE COMBINATIONS and MCB DISTRIBUTION BOXES

▶ Receptacle Combinations - Socket Mounted



	Socket Plate	Product	Socket Combination	Weight (Kg)	Order Code
		MB80/P-01.1	• Schuko 1x16A, 240V AC, IP-54, Alm.Std. P/N/E; 4 pcs.	1,785	3298878
	Angled Perforated Plate No: 1	MB80/P-01.2	• Schuko 1x16A, 240V AC, IP-54, Fra.Std. P/N/E; 4 pcs.	1,785	3298879
		MB80/P-01.3	 Schuko 1x16A, 240V AC, IP-54, Alm.Std. P/N/E; 2 pcs. Schuko 1x16A, 240V AC, IP-54, Fra.Std. P/N/E; 2 pcs. 	1,785	3298918



	Socket Plate	Product	Socket Combination	Weight (Kg)	Order Code
		MB80/P-02.1	 Schuko 1x16A, 240V AC, IP-54, Alm.Std. P/N/E; 3 pcs. CEE Std. 3x16A, 250V AC, IP-44, 2P/E; 1 pcs. 	1,900	3298919
	Angled Perforated Plate No: 2	MB80/P-02.2	 Schuko 1x16A, 240V AC, IP-54, Alm.Std. P/N/E; 3 pcs. CEE Std. 5x16A, 415V AC, IP-44, 3P/N/E; 1 pcs. 	1,900	3298920
		MB80/P-02.3	 Schuko 1x16A, 240V AC, IP-54, Alm.Std. P/N/E; 3 pcs. CEE Std. 5x32A, 415V AC, IP-44, 3P/N/E; 1 pc. 	1,970	3298921



Socket Plate	Product	Socket Combination	Weight (Kg)	Order Code
	MB80/P-03.1	 CEE Std. 3x16A, 250V AC, IP-44, 2P/E; 2 pcs. CEE Std. 5x16A, 415V AC, IP-44, 3P/N/E; 1 pc. 	2,085	3298929
	MB80/P-03.2	 CEE Std. 3x16A, 250V AC, IP-44, 2P/E; 1 pc. CEE Std. 5x16A, 415V AC, IP-44, 3P/N/E; 2 pcs. 	2,085	3298930
Angled Perforated Plate No: 3	MB80/P-03.3	• CEE Std. 3x16A, 250V AC, IP-44, 2P/E; 3 pcs.	2,085	3298880
	MB80/P-03.4	 CEE Std. 3x16A, 250V AC, IP-44, 2P/E; 1 pc. CEE Std. 5x32A, 415V AC, IP-44, 3P/N/E; 2 pcs. 	2,225	3298931
	MB80/P-03.5	• CEE Std. 5x32A, 415V AC, IP-44, 3P/N/E; 3 pcs.	2,295	3298881

[■]Product images are only for information purposes, do not reflect the entire content.

[■]Receptacle combinations are manufactured with an option of "bottom cover -1" as a standard.



▶ RECEPTACLE COMBINATIONS and MCB DISTRIBUTION BOXES

▶ Receptacle Combinations - Socket Mounted (Including Socket Mounting On Body)



Socket Plate	Product	Socket Combination	Weight (Kg)	Order Code
Angled Perforated Plate No: 1	MB80/YP-01.1	• Schuko 1x16A, 240V AC, IP-54, Alm.Std. P/N/E; 6 pcs.	1,860	3298886
	MB80/YP-01.2	 Schuko 1x16A, 240V AC, IP-54, Fra.Std. P/N/E; 4 pcs. Schuko 1x16A, 240V AC, IP-54, Alm.Std. P/N/E; 2 pcs. 	1,860	3298892
	MB80/YP-01.3	 Schuko 1x16A, 240V AC, IP-54, Alm.Std. P/N/E; 4 pcs. Schuko 1x16A, 240V AC, IP-54, Fra.Std. P/N/E; 2 pcs. 	1,860	3298959



Socket Plate	Product	Socket Combination	Weight (Kg)	Order Code
Angled Perforated Plate No: 2	MB80/YP-02.1	 Schuko 1x16A, 240V AC, IP-54, Alm.Std. P/N/E; 3 pcs. CEE Std. 3x16A, 250V AC, IP-44, 2P/E;1 pcs. Schuko 1x16A, 240V AC, IP-54, Alm.Std. P/N/E; 2 pcs. 	1,975	3298960
	MB80/YP-02.2	 Schuko 1x16A, 240V AC, IP-54, Alm.Std. P/N/E; 3 pcs. CEE Std. 5x16A, 415V AC, IP-44, 3P/N/E;1 pcs. Schuko 1x16A, 240V AC, IP-54, Alm.Std. P/N/E; 2 pcs. 	1,975	3298961
	MB80/YP-02.3	 Schuko 1x16A, 240V AC, IP-54, Alm.Std. P/N/E; 3 pcs. CEE Std. 5x32A, 415V AC, IP-44, 3P/N/E;1 pcs. Schuko 1x16A, 240V AC, IP-54, Alm.Std. P/N/E; 2 pcs. 	2,045	3298962



Socket Plate	Product	Socket Combination	Weight (Kg)	Order Code
	MB80/YP-03.1	 CEE Std. 3x16A, 250V AC, IP-44, 2P/E; 2 pcs. CEE Std. 5x16A, 415V AC, IP-44, 3P/N/E; 1 pc. Schuko 1x16A, 240V AC, IP-54, Alm.Std. P/N/E; 2 pcs. 	2,160	3298963
	MB80/YP-03.2	 CEE Std. 3x16A, 250V AC, IP-44, 2P/E; 1 pc. CEE Std. 5x16A, 415V AC, IP-44, 3P/N/E; 2 pcs. Schuko 1x16A, 240V AC, IP-54, Alm.Std. P/N/E; 2 pcs. 	2,160	3298964
Angled Perforated Plate No: 3	MB80/YP-03.3	 CEE Std. 3x16A, 250V AC, IP-44, 2P/E; 3 pcs. Schuko 1x16A, 240V AC, IP-54, Alm.Std.P/N/E; 2 pcs. 	2,160	3298897
	MB80/YP-03.4	 CEE Std. 3x16A, 250V AC, IP-44, 2P/E; 1 pc. CEE Std. 5x32A, 415V AC, IP-44, 3P/N/E; 2 pcs. Schuko 1x16A, 240V AC, IP-54, Alm.Std. P/N/E; 2 pcs. 	2,300	3298965
	MB80/YP-03.5	 CEE Std. 5x32A, 4150V AC, IP-44, 3P/N/E; 3 pcs. Schuko 1x16A, 240V AC, IP-54, Alm.Std.P/N/E; 2 pcs. 	2,370	3298898

[■]Product images are only for information purposes, do not reflect the entire content.

[■]Receptacle combinations are manufactured with an option of "bottom cover -1" as a standard.



▶▶ RECEPTACLE COMBINATIONS and MCB DISTRIBUTION BOXES

▶ Receptacle Combinations - Socket Mounted



Socket Plate	Product	Socket Combination	Weight (Kg)	Order Code
Angled Perforated Plate No: 4	MB80/P-04.1	 CEE Std. 3x16A, 250V AC, IP-44, 2P/E; 1 pc. CEE Std. 5x63A, 415V AC, IP-44, 3P/N/E; 1 pc. 	2,315	3298923
	MB80/P-04.2	 CEE Std. 5x16A, 415V AC, IP-44, 3P/N/E; 1 pc. CEE Std. 5x63A, 415V AC, IP-44, 3P/N/E; 1 pc. 	2,315	3298924
	MB80/P-04.3	 CEE Std. 5x32A, 415V AC, IP-44, 3P/N/E; 1 pc. CEE Std. 5x63A, 415V AC, IP-44, 3P/N/E; 1 pc. 	2,385	3298925



Socket Plate	Product	Socket Combination	Weight (Kg)	Order Code
Angled Perforated	MB80/P-05.1	• CEE Std. 5x63A, 415V AC, IP-44, 3P/N/E; 2 pcs.	2,705	3298882
Plate No: 5	MB80/P-05.2	 CEE Std. 5x63A, 415V AC, IP-44, 3P/N/E; 1 pc. CEE Std. 4x63A, 415V AC, IP-44, 3P/E; 1 pc. 	2,705	3298927



Socket Plate	Product	Socket Combination	Weight (Kg)	Order Code
Angled Perforated Plate No: 6	MB80/P-06.1	• CEE Std. 5x32A, 415V AC, IP-44, 3P/N/E; 2 pcs.	2,065	3298884
	MB80/P-06.2	 CEE Std. 5x32A, 415V AC, IP-44, 3P/N/E; 1 pc. CEE Std. 5x16A, 415V AC, IP-44, 3P/N/E; 1 pc. 	1,995	3298928

[■]Product images are only for information purposes, do not reflect the entire content.

[■]Receptacle combinations are manufactured with an option of "bottom cover -1" as a standard.



▶ RECEPTACLE COMBINATIONS and MCB DISTRIBUTION BOXES

▶ Receptacle Combinations - Socket Mounted (Including Socket Mounting On Body)



Socket Plate	Product	Socket Combination	Weight (Kg)	Order Code
Angled Perforated Plate No: 4	MB80/YP-04.1	 CEE Std. 3x16A, 250V AC, IP-44, 2P/E; 1 pc. CEE Std. 5x63A, 415V AC, IP-44, 3P/N/E; 1 pc. Schuko 1x16A, 240V AC, IP-54, Alm.Std. P/N/E; 2 pcs. 	2,405	3298936
	MB80/YP-04.2	 CEE Std. 5x16A, 415V AC, IP-44, 3P/N/E; 1 pc. CEE Std. 5x63A, 415V AC, IP-44, 3P/N/E; 1 pc. Schuko 1x16A, 240V AC, IP-54, Alm.Std. P/N/E; 2 pcs. 	2,405	3298937
	MB80/YP-04.3	 CEE Std. 5x32A, 415V AC, IP-44, 3P/N/E; 1 pc. CEE Std. 5x63A, 415V AC, IP-44, 3P/N/E; 1 pc. Schuko 1x16A, 240V AC, IP-54, Alm.Std. P/N/E; 2 pcs. 	2,475	3298938



Socket Plate	Product	Socket Combination	Weight (Kg)	Order Code
Angled Perforated	MB80/YP-05.1	 CEE Std. 5x63A, 415V AC, IP-44, 3P/N/E; 2 pcs. Schuko 1x16A, 240V AC, IP-54, Alm.Std. P/N/E; 2 pcs. 	2,795	3298899
Plate No: 5	MB80/YP-05.2	 CEE Std. 5x63A, 415V AC, IP-44, 3P/N/E; 1 pc. CEE Std. 4x63A, 415V AC, IP-44, 3P/E; 1 pc. Schuko 1x16A, 240V AC, IP-54, Alm.Std. P/N/E; 2 pcs. 	2,795	3298940



Socket Plate	Product	Socket Combination	Weight (Kg)	Order Code
Angled Perforated	MB80/YP-06.1	 CEE Std. 5x32A, 415V AC, IP-44, 3P/N/E; 2 pcs. Schuko 1x16A, 240V AC, IP-54, Alm.Std. P/N/E; 2 pcs. 	2,155	3298901
Plate No: 6	MB80/YP-06.2	 CEE Std. 5x32A, 415V AC, IP-44, 3P/N/E; 1 pc. CEE Std. 5x16A, 415V AC, IP-44, 3P/N/E; 1 pc. Schuko 1x16A, 240V AC, IP-54, Alm.Std. P/N/E; 2 pcs. 	2,085	3298973

[■]Product images are only for information purposes, do not reflect the entire content.

[■]Receptacle combinations are manufactured with an option of "bottom cover -1" as a standard.



▶ RECEPTACLE COMBINATIONS and MCB DISTRIBUTION BOXES

► Receptacle Combinations - Socket Mounted (Including Companents and Cabling)

Operating Voltage: : 230/400V AC

Maximum Current : 25A

Box : Plastic (ABS), Modular structure, IP42

Dimensions : Indicated on the table

Sockets : 16A, 240-250V AC, Covered Type Panel complying with CEE Norm Machinery sockets.

Cable Inlet : 4 knock out slots for both at the Top and Bottom;

2 pcs. M20, 2 pcs. M25, 2 pcs. M32, 2 pcs. M40 convenient for M40 Coupling.

Supply Cable Diameter : N2XH or NHXMH type cable is recommended on cross-sections stated on single line diagrams.

Companents Area : 13 modules are designed as with breakable plate and transparent cover for Residual Current

Circuit Breaker (RCD) and Miniature Circuit Breaker (MCB).

DIN Rail is available with the module.

Padlock can be fitted.

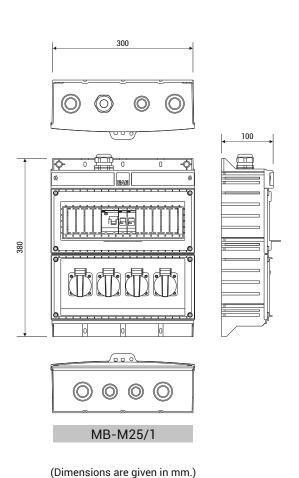
Neutral and Earth : Designed Neutral (N) and Earth (PE) conductors are busbars.

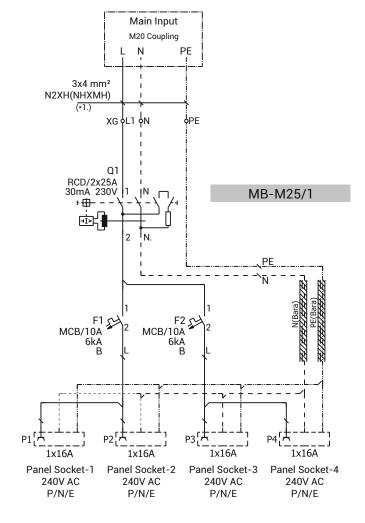
Connecting terminals are available on it.



Product	Sockets	RCD 30mA	Circuit Breaker		Coupling	Dimensions (HxWxD)	Weight (kg/pc)	Order Code
MB-M25/1	4 pcs. 1x16A P+N+E	2x25A	1P	2 pcs. 10A/B, 6kA	M20	380x300x100	2,205	3298887

NOTE: Unless stated otherwise, Schuko type socket outlets, (1x16A, P+N+E) are manufactured as German type grounded sockets.





[■]Supply cable is for recommendation purposes and not within the scope. Cable type and cross-section should be determined by taking into consideration the voltage drop, temperature and short circuit calculations.

■Receptacle combinations are manufactured with an option of "bottom cover -1" as a standard.





▶► RECEPTACLE COMBINATIONS and MCB DISTRIBUTION BOXES

▶ Receptacle Combinations - Input Module and Socket Mounted (Including Companents and Cabling)

Operating Voltage: : 230/400V AC

Maximum Current : 25A

Box : Plastic (ABS), Modular structure, IP42 Dimensions : H: 520mm, W: 300mm, D: 110mm

Sockets : 16A, 240-250V AC, Covered Type Panel complying with CEE Norm Machinery sockets.

Cable Inlet : 4 knock out slots for both at the Top and Bottom;

2 pcs. M20, 2 pcs. M25, 2 pcs. M32, 2 pcs. Convenient for M40 Coupling.

Supply Cable Diameter : N2XH or NHXMH type cable is recommended on cross-sections stated on single line diagrams. Companents Area : 13 modules are designed as with breakable plate and transparent cover for Residual Current

Circuit Breaker (RCD) and Miniature Circuit Breaker (MCB). DIN Rail is available with the module.

Padlock can be fitted.

Input Module With Main Switch: The neutral switch and padlock plug in safety switch are of standard, and when required; 4 modules

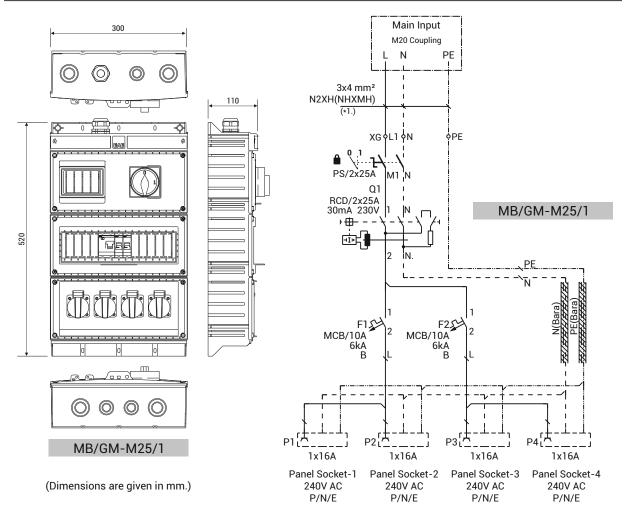
suitable for the use of the main miniature circuit breaker (MCB) or cartridge fuse (aM), along with a

breakable plate, a transparent cover compartment and a DIN rail are available.

Neutral and Earth : Designed Neutral (N) and Earth (PE) conductors are busbars. Connecting terminals are available on it.



Product	Sockets	RCD 30mA		Circuit Breaker	Safety Switch		Coupling	Weight (kg/pc)	Order Code
MB/GM-M25/1	4 pcs. 1x16A P+N+E	2x25A	1P	2 pcs. 10A/B, 6kA	2P	2x25A, 0-1	M20	3,250	3298909



- ■Supply cable is for recommendation purposes and not within the scope. Cable type and cross-section should be determined by taking into consideration the voltage drop, temperature and short circuit calculations.
- ■Receptacle combinations are manufactured with an option of "bottom cover -1" as a standard.



▶► RECEPTACLE COMBINATIONS and MCB DISTRIBUTION BOXES

▶ Receptacle Combinations - Socket Mounted (Including Companents and Cabling)

Operating Voltage: : 230/400V AC

Maximum Current : 25A

Box : Plastic (ABS), Modular structure, IP42

Dimensions : Indicated on the table

Sockets : 16A, 240-250V AC, Covered Type Panel complying with CEE Norm Machinery sockets.

Cable Inlet : 4 knock out slots for both at the Top and Bottom;

2 pcs. M20, 2 pcs. M25, 2 pcs. M32, 2 pcs. M40 convenient for M40 Coupling.

Supply Cable Diameter : N2XH or NHXMH type cable is recommended on cross-sections stated on single line diagrams. Components Area : 13 modules are designed as with breakable plate and transparent cover for Residual Current

Circuit Breaker (RCD) and Miniature Circuit Breaker (MCB).

DIN Rail is available with the module.

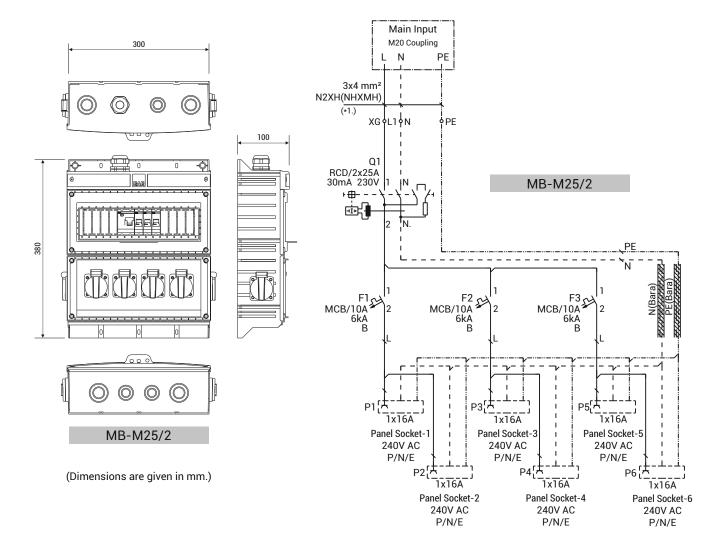
Padlock can be fitted.

Neutral and Earth : Designed Neutral (N) and Earth (PE) conductors are busbars.

Connecting terminals are available on it.



Product	Sockets	RCD 30mA	Circuit Breaker		Coupling	Dimensions (HxWxD)	Weight (kg/pc)	Order Code
MB-M25/2	6 pcs. 1x16A P+N+E	2x25A	1P	3 pcs. 10A/B, 6kA	M20	380x300x100	2,495	3298906



- ■Supply cable is for recommendation purposes and not within the scope. Cable type and cross-section should be determined by taking into consideration the voltage drop, temperature and short circuit calculations.
- ■Receptacle combinations are manufactured with an option of "bottom cover -1" as a standard.





▶► RECEPTACLE COMBINATIONS and MCB DISTRIBUTION BOXES

▶ Receptacle Combinations - Input Module and Socket Mounted (Including Companents and Cabling)

Operating Voltage: : 230/400V AC

Maximum Current : 25A

Box : Plastic (ABS), Modular structure, IP42 Dimensions : H: 520mm, W: 300mm, D: 110mm

Sockets : 16A, 240-250V AC, Covered Type Panel complying with CEE Norm Machinery sockets.

Cable Inlet : 4 knock out slots for both at the Top and Bottom;

2 pcs. M20, 2 pcs. M25, 2 pcs. M32, 2 pcs. Convenient for M40 Coupling.

Supply Cable Diameter
Components Area

: N2XH or NHXMH type cable is recommended on cross-sections stated on single line diagrams.

: 13 modules are designed as with breakable plate and transparent cover for Residual Current

Circuit Breaker (RCD) and Miniature Circuit Breaker (MCB). DIN Rail is available with the module.

Padlock can be fitted.

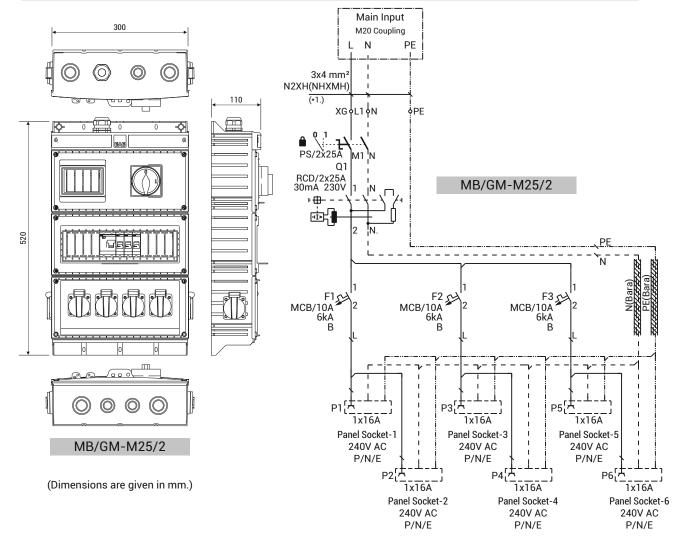
Input Module With Main Switch: The neutral switch and padlock plug in safety switch are of standard, and when required; 4 modules

suitable for the use of the main miniature circuit breaker (MCB) or cartridge fuse (aM), along with a

breakable plate, a transparent cover compartment and a DIN rail are available.

Neutral and Earth : Designed Neutral (N) and Earth (PE) conductors are busbars. Connecting terminals are available on it.





- ■Supply cable is for recommendation purposes and not within the scope. Cable type and cross-section should be determined by taking into consideration the voltage drop, temperature and short circuit calculations.
- ■Receptacle combinations are manufactured with an option of "bottom cover -1" as a standard.



N

1x16A

Panel Socket-3

240V AC

P/N/E

► RECEPTACLE COMBINATIONS and MCB DISTRIBUTION BOXES

▶ Receptacle Combinations - Socket Mounted (Including Companents and Cabling)

Operating Voltage: : 230/400V AC

Maximum Current :25A

Companents Area

: Plastic (ABS), Modular structure, IP42 Box

Dimensions : Indicated on the table

Sockets : 16A, 240-250V AC, Covered Type Panel complying with CEE Norm Machinery sockets.

Cable Inlet : 4 knock out slots for both at the Top and Bottom;

2 pcs. M20, 2 pcs. M25, 2 pcs. M32, 2 pcs. M40 convenient for M40 Coupling.

Supply Cable Diameter : N2XH or NHXMH type cable is recommended on cross-sections stated on single line diagrams.

: 13 modules are designed as with breakable plate and transparent cover for Residual Current Circuit Breaker (RCD) and Miniature Circuit Breaker (MCB).

DIN Rail is available with the module.

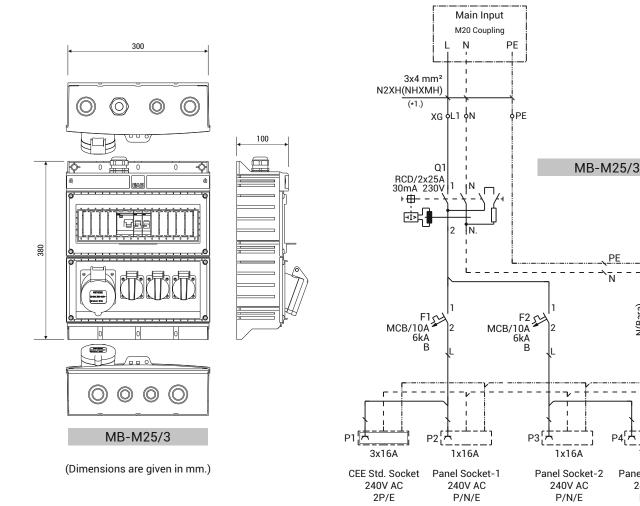
Padlock can be fitted.

Neutral and Earth : Designed Neutral (N) and Earth (PE) conductors are busbars.

Connecting terminals are available on it.



Product	Sockets	RCD 30mA	Circuit Breaker		Coupling	Dimensions (HxWxD)	Weight (kg/pc)	Order Code
MB-M25/3	3 pcs. 1x16A P+N+E 1 pcs. 3x16A 2P+E	2x25A	1P	1 pcs. 10A/B, 6kA 1 pcs. 16A/B, 6kA	M20	380x300x100	2,650	3298893



- ■Supply cable is for recommendation purposes and not within the scope. Cable type and cross-section should be determined by taking into consideration the voltage drop, temperature and short circuit calculations.
- ■Receptacle combinations are manufactured with an option of "bottom cover -1" as a standard.





▶ RECEPTACLE COMBINATIONS and MCB DISTRIBUTION BOXES

▶ Receptacle Combinations - Input Module and Socket Mounted (Including Companents and Cabling)

Operating Voltage: : 230/400V AC

Maximum Current : 25A

Box : Plastic (ABS), Modular structure, IP42 Dimensions : H: 520mm, W: 300mm, D: 110mm

Sockets : 16A, 240-250V AC, Covered Type Panel complying with CEE Norm Machinery sockets.

Cable Inlet : 4 knock out slots for both at the Top and Bottom;

2 pcs. M20, 2 pcs. M25, 2 pcs. M32, 2 pcs. Convenient for M40 Coupling.

Supply Cable Diameter
Companents Area

: N2XH or NHXMH type cable is recommended on cross-sections stated on single line diagrams.

: 13 modules are designed as with breakable plate and transparent cover for Residual Current
Circuit Breaker (RCD) and Miniature Circuit Breaker (MCB). DIN Rail is available with the module.

Padlock can be fitted

Input Module With Main Switch: The neutral switch and padlock plug in safety switch are of standard, and when required; 4 modules

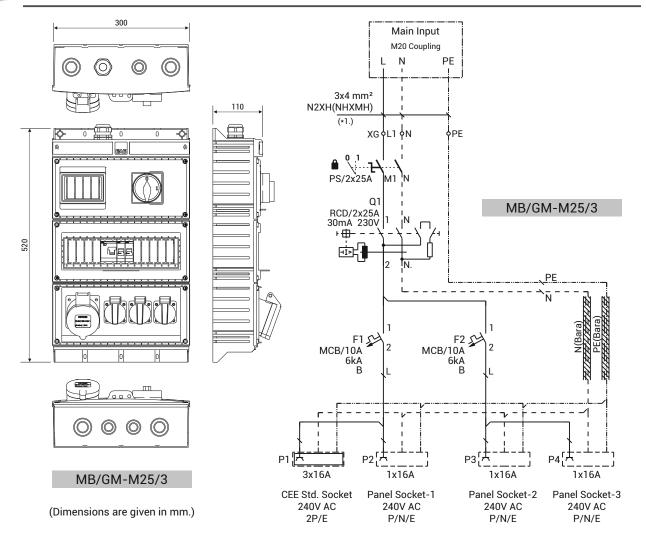
suitable for the use of the main miniature circuit breaker (MCB) or cartridge fuse (aM), along with a

breakable plate, a transparent cover compartment and a DIN rail are available.

Neutral and Earth : Designed Neutral (N) and Earth (PE) conductors are busbars. Connecting terminals are available on it.



Product	Sockets	RCD 30mA	Circuit Breaker		Safety Switch		Coupling	Weight (kg/pc)	Order Code
MB/GM-M25/3	3 pcs. 1x16A P+N+E 1 pcs. 3x16A 2P+E	2x25A	1P	1 pcs. 10A/B, 6kA 1 pcs. 16A/B, 6kA	2P	2x25A, 0-1	M20	3,700	3298913



- ■Supply cable is for recommendation purposes and not within the scope. Cable type and cross-section should be determined by taking into consideration the voltage drop, temperature and short circuit calculations.
- ■Receptacle combinations are manufactured with an option of "bottom cover -1" as a standard.



▶▶ RECEPTACLE COMBINATIONS and MCB DISTRIBUTION BOXES

► Receptacle Combinations - Socket Mounted (Including Companents and Cabling)

Operating Voltage: : 230/400V AC

Maximum Current : 25A

Companents Area

Box : Plastic (ABS), Modular structure, IP42

Dimensions : Indicated on the table

Sockets : 16A, 240-250V AC, Covered Type Panel complying with CEE Norm Machinery sockets.

Cable Inlet : 4 knock out slots for both at the Top and Bottom;

2 pcs. M20, 2 pcs. M25, 2 pcs. M32, 2 pcs. M40 convenient for M40 Coupling.

Supply Cable Diameter : N2XH or NHXMH type cable is recommended on cross-sections stated on single line diagrams.

: 13 modules are designed as with breakable plate and transparent cover for Residual Current

Circuit Breaker (RCD) and Miniature Circuit Breaker (MCB). DIN Rail is available with the module.

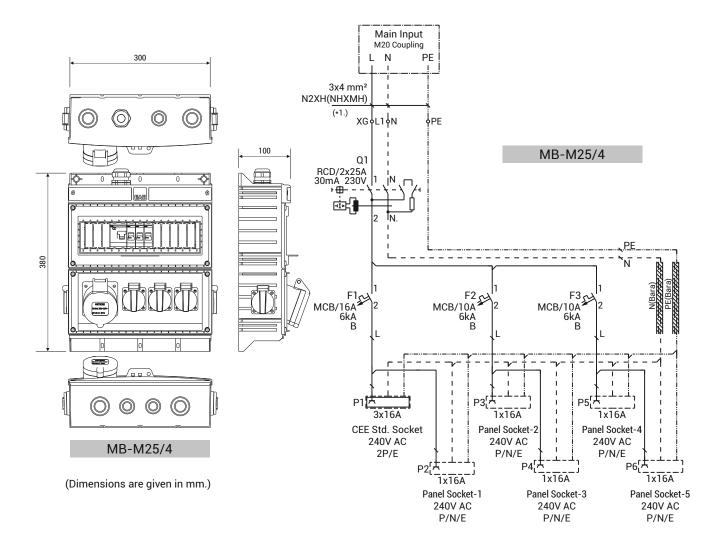
Padlock can be fitted.

Neutral and Earth : Designed Neutral (N) and Earth (PE) conductors are busbars.

Connecting terminals are available on it.



Product	Sockets	RCD 30mA	Circuit Breaker		Coupling	Dimensions (HxWxD)	Weight (kg/pc)	Order Code
MB-M25/4	5 pcs. 1x16A P+N+E 1 pc. 3x16A 2P+E	2x25A	1P	2 pcs. 10A/B, 6kA 1 pc. 16A/B, 6kA	M20	380x300x100	2,940	3298953



- ■Supply cable is for recommendation purposes and not within the scope. Cable type and cross-section should be determined by taking into consideration the voltage drop, temperature and short circuit calculations.
- ■Receptacle combinations are manufactured with an option of "bottom cover -1" as a standard.



▶► RECEPTACLE COMBINATIONS and MCB DISTRIBUTION BOXES

▶ Receptacle Combinations - Input Module and Socket Mounted (Including Companents and Cabling)

Operating Voltage: : 230/400V AC

Maximum Current : 25A

Box : Plastic (ABS), Modular structure, IP42 Dimensions : H: 520mm, W: 300mm, D: 110mm

Sockets : 16A, 240-250V AC, Covered Type Panel complying with CEE Norm Machinery sockets.

Cable Inlet : 4 knock out slots for both at the Top and Bottom;

2 pcs. M20, 2 pcs. M25, 2 pcs. M32, 2 pcs. Convenient for M40 Coupling.

Supply Cable Diameter
Companents Area

: N2XH or NHXMH type cable is recommended on cross-sections stated on single line diagrams.

: 13 modules are designed as with breakable plate and transparent cover for Residual Current

Circuit Breaker (RCD) and Miniature Circuit Breaker (MCB). DIN Rail is available with the module.

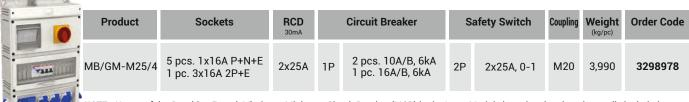
Padlock can be fitted.

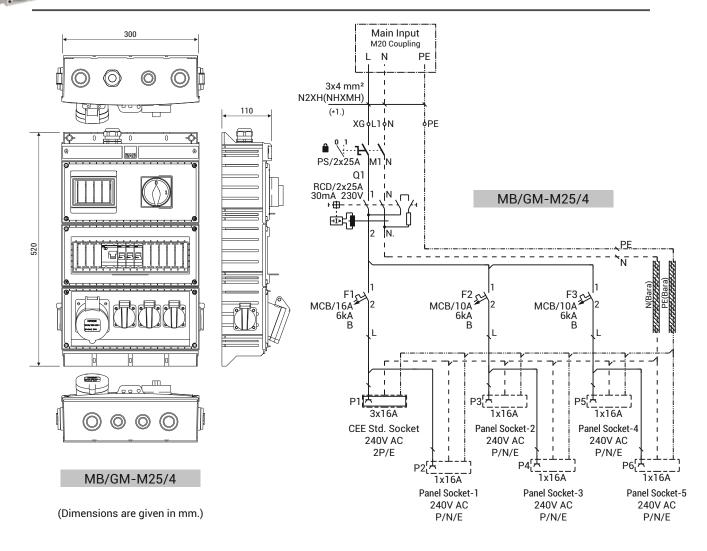
Input Module With Main Switch: The neutral switch and padlock plug in safety switch are of standard, and when required; 4 modules

suitable for the use of the main miniature circuit breaker (MCB) or cartridge fuse (aM), along with a

breakable plate, a transparent cover compartment and a DIN rail are available.

Neutral and Earth : Designed Neutral (N) and Earth (PE) conductors are busbars. Connecting terminals are available on it.





- ■Supply cable is for recommendation purposes and not within the scope. Cable type and cross-section should be determined by taking into consideration the voltage drop, temperature and short circuit calculations.
- ■Receptacle combinations are manufactured with an option of "bottom cover -1" as a standard.





► RECEPTACLE COMBINATIONS and MCB DISTRIBUTION BOXES

▶ Receptacle Combinations - Socket Mounted (Including Companents and Cabling)

Operating Voltage: : 230/400V AC

Maximum Current :25A

: Plastic (ABS), Modular structure, IP42 Box

Dimensions : Indicated on the table

Sockets : 16A, 240-250/415V AC, Covered Type Panel complying with CEE Norm Machinery sockets.

: 4 knock out slots for both at the Top and Bottom; Cable Inlet

2 pcs. M20, 2 pcs. M25, 2 pcs. M32, 2 pcs. M40 convenient for M40 Coupling.

Supply Cable Diameter : N2XH or NHXMH type cable is recommended on cross-sections stated on single line diagrams. **Companents Area**

: 13 modules are designed as with breakable plate and transparent cover for Residual Current

Circuit Breaker (RCD) and Miniature Circuit Breaker (MCB). DIN Rail is available with the module.

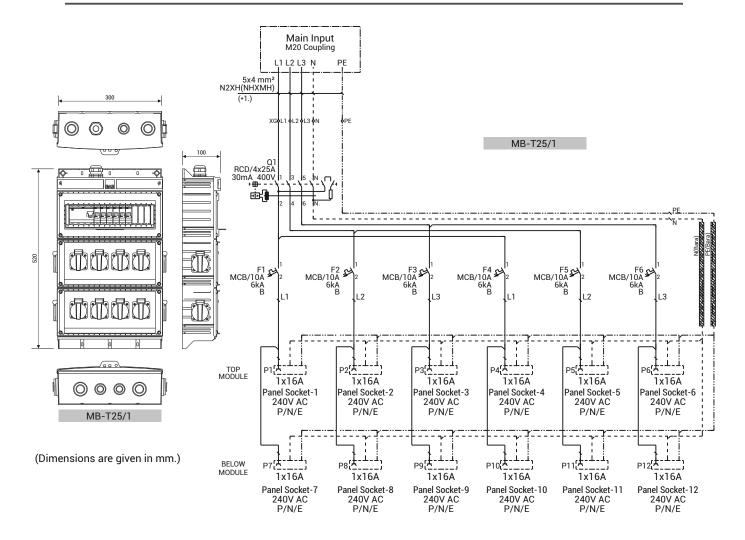
Padlock can be fitted.

Neutral and Earth : Designed Neutral (N) and Earth (PE) conductors are busbars.

Connecting terminals are available on it.



Product	Sockets	RCD 30mA		Circuit Breaker	Coupling	Dimensions (HxWxD)	Weight (kg/pc)	Order Code
MB-T25/1	12 pcs. 1x16A P+N+E	4x25A	1P	6 pcs. 10A/B, 6kA	M20	520x300x100	3,570	3298954



- ■Supply cable is for recommendation purposes and not within the scope. Cable type and cross-section should be determined by taking into consideration the voltage drop, temperature and short circuit calculations.
- ■Receptacle combinations are manufactured with an option of "bottom cover -1" as a standard.





▶▶ SOCKET COMBINATION and MCB BOXES

▶ Receptacle Combinations - Input Module and Socket Mounted (Including Companents and Cabling)

Operating Voltage: : 230/400V AC

Maximum Current : 25A

Box : Plastic (ABS), Modular structure, IP42 Dimensions : H: 658mm, W: 300mm, D: 110mm

Sockets : 16A, 240-250V AC, Covered Type Panel complying with CEE Norm Machinery sockets.

Cable Inlet : 4 knock out slots for both at the Top and Bottom;

2 pcs. M20, 2 pcs. M25, 2 pcs. M32, 2 pcs. Convenient for M40 Coupling.

Supply Cable Diameter : N2XH or NHXMH type cable is recommended on cross-sections stated on single line diagrams.
Companents Area : 13 modules are designed as with breakable plate and transparent cover for Residual Current

Circuit Breaker (RCD) and Miniature Circuit Breaker (MCB). DIN Rail is available with the module.

Padlock can be fitted.

Input Module With Main Switch: The neutral switch and padlock plug in safety switch are of standard, and when required; 4 modules

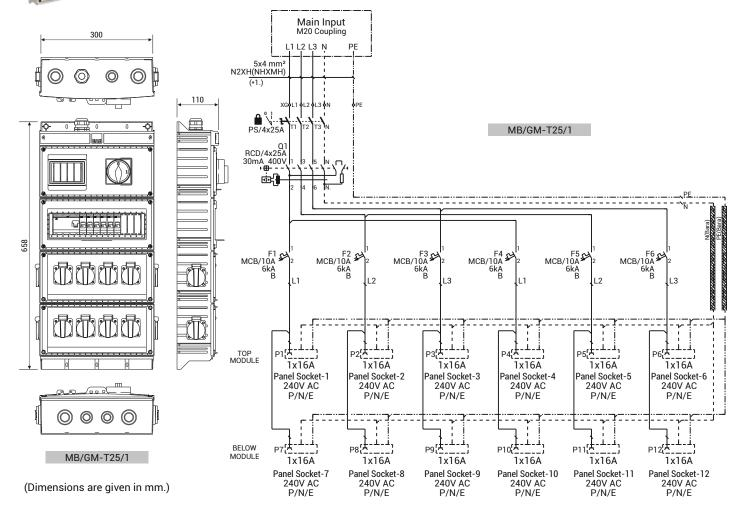
suitable for the use of the main miniature circuit breaker (MCB) or cartridge fuse (aM), along with a

frangible plate, a transparent cover compartment and a DIN rail are available.

Neutral and Earth : Designed Neutral (N) and Earth (PE) conductors are busbars. Connecting terminals are available on it.



Product	Sockets	RCD 30mA		Circuit Breaker Safety Sw		afety Switch	Coupling	Weight (kg/pc)	Order Code
MB/GM-T25/1	12 pcs. 1x16A P+N+E	4x25A	1P	6 pcs. 10A/B, 6kA	4P	4x25A, 0-1	M20	4,640	3298974



- ■Supply cable is for recommendation purposes and not within the scope. Cable type and cross-section should be determined by taking into consideration the voltage drop, temperature and short circuit calculations.
- ■Receptacle combinations are manufactured with an option of "bottom cover -1" as a standard.



▶ RECEPTACLE COMBINATIONS and MCB DISTRIBUTION BOXES

► Receptacle Combinations - Socket Mounted (Including Companents and Cabling)

Operating Voltage: : 230/400V AC

Maximum Current : 25A

Box : Plastic (ABS), Modular structure, IP42

Dimensions : Indicated on the table

Sockets : 16A, 240-250/415V AC, Covered Type Panel complying with CEE Norm Machinery sockets.

Cable Inlet : 4 knock out slots for both at the Top and Bottom;

2 pcs. M20, 2 pcs. M25, 2 pcs. M32, 2 pcs. M40 convenient for M40 Coupling.

Supply Cable Diameter

: N2XH or NHXMH type cable is recommended on cross-sections stated on single line diagrams.

Companents Area

: N2XH or NHXMH type cable is recommended on cross-sections stated on single line diagrams.

: 13 modules are designed as with breakable plate and transparent cover for Residual Current

Circuit Breaker (RCD) and Miniature Circuit Breaker (MCB).

DIN Rail is available with the module.

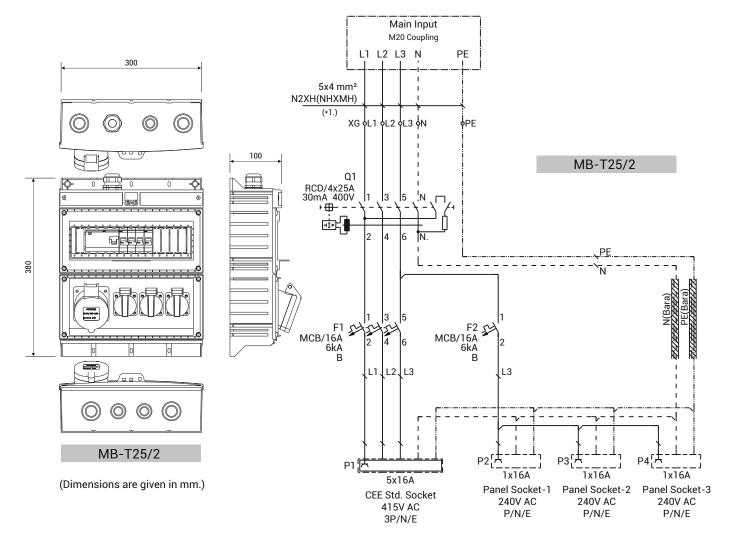
Padlock can be fitted.

Neutral and Earth : Designed Neutral (N) and Earth (PE) conductors are busbars.

Connecting terminals are available on it.



Product	Sockets	RCD 30mA	Circuit Breaker		Coupling	Dimensions (HxWxD)	Weight (kg/pc)	Order Code
MB-T25/2	3 pcs. 1x16A P+N+E 1 pc. 5x16A 3P+N+E	4x25A	1P 3P	1 pc. 16A/B, 6kA 1 pc. 16A/B, 6kA	M20	380x300x100	2,700	3298894



- ■Supply cable is for recommendation purposes and not within the scope. Cable type and cross-section should be determined by taking into consideration the voltage drop, temperature and short circuit calculations.
- ■Receptacle combinations are manufactured with an option of "bottom cover -1" as a standard.



▶► RECEPTACLE COMBINATIONS and MCB DISTRIBUTION BOXES

▶ Receptacle Combinations - Input Module and Socket Mounted (Including Companents and Cabling)

Operating Voltage: : 230/400V AC

Maximum Current : 25A

Box : Plastic (ABS), Modular structure, IP42 Dimensions : H: 520mm, W: 300mm, D: 110mm

Sockets : 16A, 240-250V AC, Covered Type Panel complying with CEE Norm Machinery sockets.

Cable Inlet : 4 knock out slots for both at the Top and Bottom;

2 pcs. M20, 2 pcs. M25, 2 pcs. M32, 2 pcs. Convenient for M40 Coupling.

Supply Cable Diameter
Companents Area

: N2XH or NHXMH type cable is recommended on cross-sections stated on single line diagrams.

: 13 modules are designed as with breakable plate and transparent cover for Residual Current

Circuit Breaker (RCD) and Miniature Circuit Breaker (MCB). DIN Rail is available with the module.

Padlock can be fitted.

Input Module With Main Switch: The neutral switch and padlock plug in safety switch are of standard, and when required; 4 modules

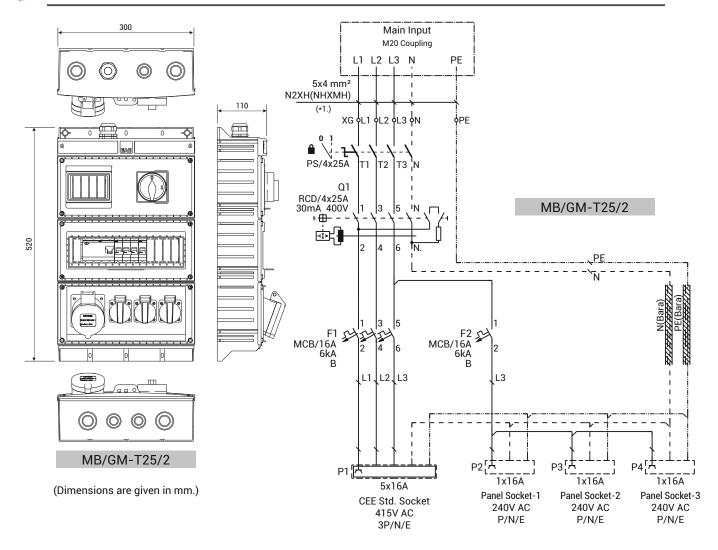
suitable for the use of the main miniature circuit breaker (MCB) or cartridge fuse (aM), along with a

breakable plate, a transparent cover compartment and a DIN rail are available.

Neutral and Earth : Designed Neutral (N) and Earth (PE) conductors are busbars. Connecting terminals are available on it.



Product	Sockets	RCD 30mA	Circuit Breaker		Safety Switch		Coupling	Weight (kg/pc)	Order Code
MB/GM-T25/2	3 pcs. 1x16A P+N+E 1 pc. 5x16A 3P+N+E	4x25A	1P 3P	1 pc. 16A/B, 6kA 1 pc. 16A/B, 6kA	4P	4x25A, 0-1	M20	3,770	3298914



- ■Supply cable is for recommendation purposes and not within the scope. Cable type and cross-section should be determined by taking into consideration the voltage drop, temperature and short circuit calculations.
- ■Receptacle combinations are manufactured with an option of "bottom cover -1" as a standard.



► RECEPTACLE COMBINATIONS and MCB DISTRIBUTION BOXES

▶ Receptacle Combinations - Socket Mounted (Including Companents and Cabling)

: 230/400V AC **Operating Voltage:**

Maximum Current :25A

: Plastic (ABS), Modular structure, IP42 Box

Dimensions : Indicated on the table

Sockets : 16A, 240-250/415V AC, Covered Type Panel complying with CEE Norm Machinery sockets.

Cable Inlet : 4 knock out slots for both at the Top and Bottom;

2 pcs. M20, 2 pcs. M25, 2 pcs. M32, 2 pcs. Convenient for M40 Coupling.

Supply Cable Diameter : N2XH or NHXMH type cable is recommended on cross-sections stated on single line diagrams. **Companents Area**

: 13 modules are designed as with breakable plate and transparent cover for Residual Current Circuit Breaker (RCD) and Miniature Circuit Breaker (MCB).

DIN Rail is available with the module.

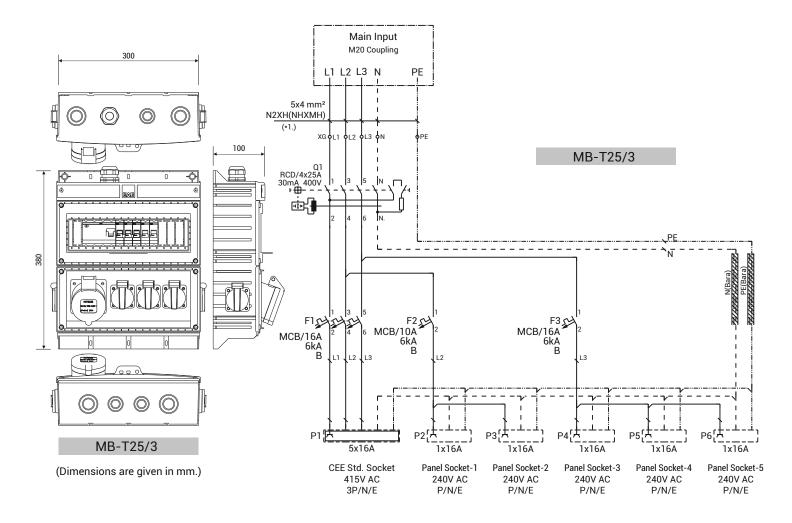
Padlock can be fitted.

Neutral and Earth : Designed Neutral (N) and Earth (PE) conductors are busbars.

Connecting terminals are available on it.



Product	Sockets	RCD 30mA	Circuit Breaker		Coupling	Dimensions (HxWxD)	Weight (kg/pc)	Order Code
MB-T25/3	5 pcs. 1x16A P+N+E 1 pc. 5x16A 3P+N+E	4x25A	1P 1P 3P	1 pc. 10A/B, 6kA 1 pc. 16A/B, 6kA 1 pc. 16A/B, 6kA	M20	380x300x100	2,875	3298955



- ■Supply cable is for recommendation purposes and not within the scope. Cable type and cross-section should be determined by taking into consideration the voltage drop, temperature and short circuit calculations.
- ■Receptacle combinations are manufactured with an option of "bottom cover -1" as a standard.



▶► RECEPTACLE COMBINATIONS and MCB DISTRIBUTION BOXES

▶ Receptacle Combinations - Input Module and Socket Mounted (Including Companents and Cabling)

Operating Voltage: : 230/400V AC

Maximum Current : 25A

Box : Plastic (ABS), Modular structure, IP42 Dimensions : H: 520mm, W: 300mm, D: 110mm

Sockets : 16A, 240-250V AC, Covered Type Panel complying with CEE Norm Machinery sockets.

Cable Inlet : 4 knock out slots for both at the Top and Bottom;

2 pcs. M20, 2 pcs. M25, 2 pcs. M32, 2 pcs. Convenient for M40 Coupling.

Supply Cable Diameter
Companents Area

: N2XH or NHXMH type cable is recommended on cross-sections stated on single line diagrams.

: 13 modules are designed as with breakable plate and transparent cover for Residual Current

Circuit Breaker (RCD) and Miniature Circuit Breaker (MCB). DIN Rail is available with the module.

Padlock can be fitted.

Input Module With Main Switch: The neutral switch and padlock plug in safety switch are of standard, and when required; 4 modules

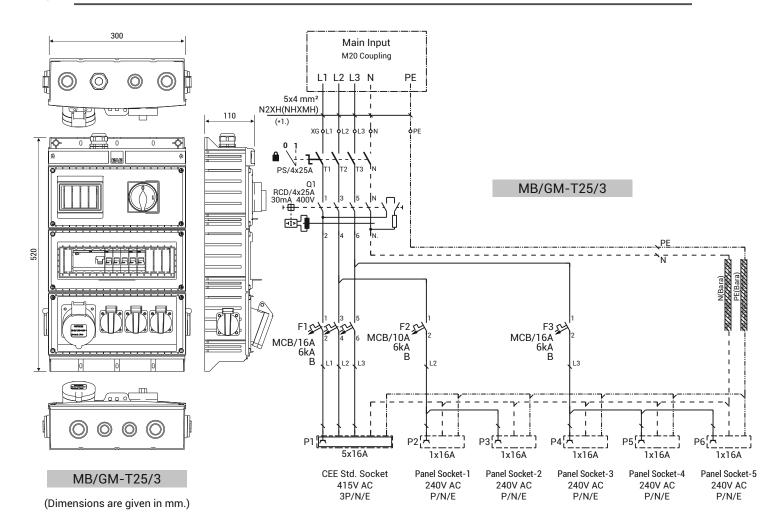
suitable for the use of the main miniature circuit breaker (MCB) or cartridge fuse (aM), along with a

breakable plate, a transparent cover compartment and a DIN rail are available.

Neutral and Earth : Designed Neutral (N) and Earth (PE) conductors are busbars. Connecting terminals are available on it.



Product	Sockets	RCD 30mA	Circuit Breaker		Safety Switch		Coupling	Weight (kg/pc)	Order Code
MB/GM-T25/3	5 pcs. 1x16A P+N+E 1 pc. 5x16A 3P+N+E	4x25A	1P 1P 3P	1 pc. 10A/B, 6kA 1 pc. 16A/B, 6kA 1 pc. 16A/B, 6kA	4P	4x25A, 0-1	M20	3,950	3298979



- ■Supply cable is for recommendation purposes and not within the scope. Cable type and cross-section should be determined by taking into consideration the voltage drop, temperature and short circuit calculations.
- ■Receptacle combinations are manufactured with an option of "bottom cover -1" as a standard.



► RECEPTACLE COMBINATIONS and MCB DISTRIBUTION BOXES

▶ Receptacle Combinations - Socket Mounted (Including Companents and Cabling)

: 230/400V AC **Operating Voltage:**

Maximum Current :25A

: Plastic (ABS), Modular structure, IP42 Box

Dimensions : Indicated on the table

Sockets : 16A, 240-250/415V AC, Covered Type Panel complying with CEE Norm Machinery sockets.

Cable Inlet : 4 knock out slots for both at the Top and Bottom;

2 pcs. M20, 2 pcs. M25, 2 pcs. M32, 2 pcs. Convenient for M40 Coupling.

Supply Cable Diameter : N2XH or NHXMH type cable is recommended on cross-sections stated on single line diagrams. **Companents Area**

: 13 modules are designed as with breakable plate and transparent cover for Residual Current

Circuit Breaker (RCD) and Miniature Circuit Breaker (MCB).

DIN Rail is available with the module.

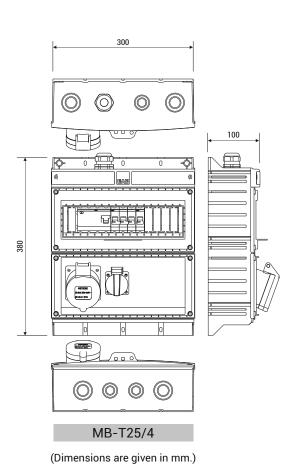
Padlock can be fitted.

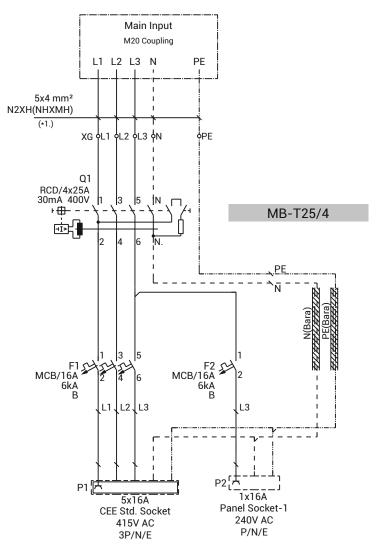
Neutral and Earth : Designed Neutral (N) and Earth (PE) conductors are busbars.

Connecting terminals are available on it.



Product	Sockets	RCD 30mA	Circuit Breaker		Coupling	Dimensions (HxWxD)	Weight (kg/pc)	Order Code
MB-T25/4	1 pc. 5x16A 3P+N+E 1 pc. 1x16A P+N+E	4x25A	3P 1P	1 pc. 16A/B, 6kA 1 pc. 16A/B, 6kA	M20	380x300x100	2,545	3298891





- ■Supply cable is for recommendation purposes and not within the scope. Cable type and cross-section should be determined by taking into consideration the voltage drop, temperature and short circuit calculations.
- ■Receptacle combinations are manufactured with an option of "bottom cover -1" as a standard.





▶ RECEPTACLE COMBINATIONS and MCB DISTRIBUTION BOXES

▶ Receptacle Combinations - Input Module and Socket Mounted (Including Companents and Cabling)

Operating Voltage: : 230/400V AC

Maximum Current : 25A

Box : Plastic (ABS), Modular structure, IP42 Dimensions : H: 520mm, W: 300mm, D: 110mm

Sockets : 16A, 240-250V AC, Covered Type Panel complying with CEE Norm Machinery sockets.

Cable Inlet : 4 knock out slots for both at the Top and Bottom;

2 pcs. M20, 2 pcs. M25, 2 pcs. M32, 2 pcs. Convenient for M40 Coupling.

Supply Cable Diameter : N2XH or NHXMH type cable is recommended on cross-sections stated on single line diagrams. Companents Area : 13 modules are designed as with breakable plate and transparent cover for Residual Current

Circuit Breaker (RCD) and Miniature Circuit Breaker (MCB). DIN Rail is available with the module.

Padlock can be fitted.

Input Module With Main Switch: The neutral switch and padlock plug in safety switch are of standard, and when required; 4 modules

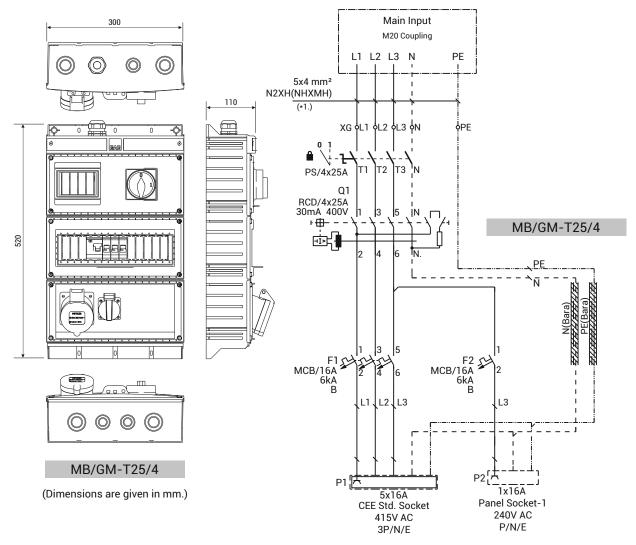
suitable for the use of the main miniature circuit breaker (MCB) or cartridge fuse (aM), along with a

breakable plate, a transparent cover compartment and a DIN rail are available.

Neutral and Earth : Designed Neutral (N) and Earth (PE) conductors are busbars. Connecting terminals are available on it.



Product	Sockets	RCD 30mA	Circuit Breaker		Safety Switch		Coupling	Weight (kg/pc)	Order Code
MB/GM-T25/4	1 pc. 5x16A 3P+N+E 1 pc. 1x16A P+N+E	4x25A	3P 1P	1 pc. 16A/B, 6kA 1 pc. 16A/B, 6kA	4P	4x25A, 0-1	M20	3,620	3298910



- ■Supply cable is for recommendation purposes and not within the scope. Cable type and cross-section should be determined by taking into consideration the voltage drop, temperature and short circuit calculations.
- ■Receptacle combinations are manufactured with an option of "bottom cover -1" as a standard.



▶ RECEPTACLE COMBINATIONS and MCB DISTRIBUTION BOXES

► Receptacle Combinations - Socket Mounted (Including Companents and Cabling)

Operating Voltage: : 230/400V AC

Maximum Current : 40A

Companents Area

Box : Plastic (ABS), Modular structure, IP42

Dimensions : Indicated on the table

Sockets : 16A, 240-250/415V AC, Covered Type Panel complying with CEE Norm Machinery sockets.

Cable Inlet : 4 knock out slots for both at the Top and Bottom;

2 pcs. M20, 2 pcs. M25, 2 pcs. M32, 2 pcs. Convenient for M40 Coupling.

Supply Cable Diameter : N2XH or NHXMH type cable is recommended on cross-sections stated on single line diagrams.

: 13 modules are designed as with breakable plate and transparent cover for Residual Current Circuit Breaker (RCD) and Miniature Circuit Breaker (MCB).

DIN Rail is available with the module.

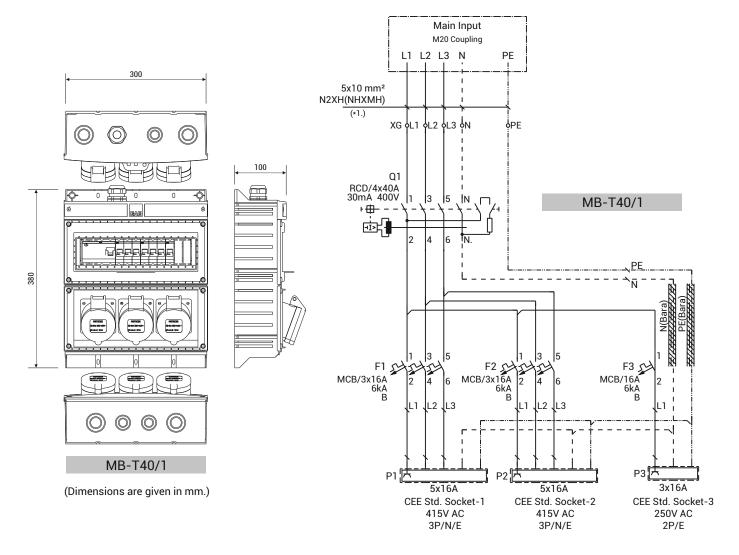
Padlock can be fitted.

Neutral and Earth : Designed Neutral (N) and Earth (PE) conductors are busbars.

Connecting terminals are available on it.



Product	Sockets	RCD 30mA		Circuit Breaker	Coupling	Dimensions (HxWxD) (mm)	Weight (kg/pc)	Order Code
MB-T40/1	1 pc. 3x16A 2P+E 2 pcs. 5x16A 3P+N+E	4x40A	1P 3P	1 pc. 16A/B, 6kA 2 pcs. 16A/B, 6kA	M25	380x300x100	2,885	3298895



- ■Supply cable is for recommendation purposes and not within the scope. Cable type and cross-section should be determined by taking into consideration the voltage drop, temperature and short circuit calculations.
- ■Receptacle combinations are manufactured with an option of "bottom cover -1" as a standard.





▶ RECEPTACLE COMBINATIONS and MCB DISTRIBUTION BOXES

▶ Receptacle Combinations - Input Module and Socket Mounted (Including Companents and Cabling)

Operating Voltage: : 230/400V AC

Maximum Current : 40A

Box : Plastic (ABS), Modular structure, IP42 Dimensions : H: 520mm, W: 300mm, D: 110mm

Sockets : 16A, 240-250V AC, Covered Type Panel complying with CEE Norm Machinery sockets.

Cable Inlet : 4 knock out slots for both at the Top and Bottom;

2 pcs. M20, 2 pcs. M25, 2 pcs. M32, 2 pcs. Convenient for M40 Coupling.

Supply Cable Diameter : N2XH or NHXMH type cable is recommended on cross-sections stated on single line diagrams.

Companents Area : 13 modules are designed as with breakable plate and transparent cover for Residual Current

Circuit Breaker (RCD) and Miniature Circuit Breaker (MCB). DIN Rail is available with the module.

Padlock can be fitted.

Input Module With Main Switch: The neutral switch and padlock plug in safety switch are of standard, and when required; 4 modules

suitable for the use of the main miniature circuit breaker (MCB) or cartridge fuse (aM), along with a

breakable plate, a transparent cover compartment and a DIN rail are available.

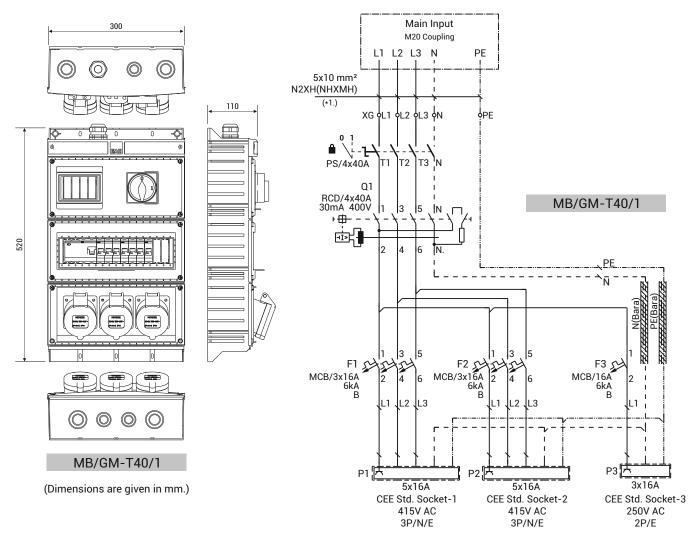
Neutral and Earth : Designed Neutral (N) and Earth (PE) conductors are busbars. Connecting terminals are available on it.



Product	Sockets	RCD 30mA	Circuit Breaker		Safety Switch		Coupling	Weight (kg/pc)	Order Code
MB/GM-T40/1	1 pc. 3x16A 2P+E 2 pcs. 5x16A 3P+N+E	4x40A	1P 3P	1 pc. 16A/B, 6kA 2 pcs. 16A/B, 6kA	4P	4x40A, 0-1	M25	2,885	3298915

NOTE: Usage of the Cartridge Fuse (aM) slot or Miniature Circuit Breaker (MCB) in the Input Module is optional and not internally included.

Unless stated otherwise, Schuko type socket outlets, (1x16A, P+N+E) are manufactured as German type grounded sockets.



- ■Supply cable is for recommendation purposes and not within the scope. Cable type and cross-section should be determined by taking into consideration the voltage drop, temperature and short circuit calculations.
- ■Receptacle combinations are manufactured with an option of "bottom cover -1" as a standard.



► RECEPTACLE COMBINATIONS and MCB DISTRIBUTION BOXES

▶ Receptacle Combinations - Socket Mounted (Including Companents and Cabling)

: 230/400V AC **Operating Voltage:**

Maximum Current : 40A

: Plastic (ABS), Modular structure, IP42 Box

Dimensions : Indicated on the table

Sockets : 16A, 240-250/415V AC, Covered Type Panel complying with CEE Norm Machinery sockets.

Cable Inlet : 4 knock out slots for both at the Top and Bottom;

2 pcs. M20, 2 pcs. M25, 2 pcs. M32, 2 pcs. Convenient for M40 Coupling.

Supply Cable Diameter : N2XH or NHXMH type cable is recommended on cross-sections stated on single line diagrams. **Companents Area**

: 13 modules are designed as with breakable plate and transparent cover for Residual Current

Circuit Breaker (RCD) and Miniature Circuit Breaker (MCB).

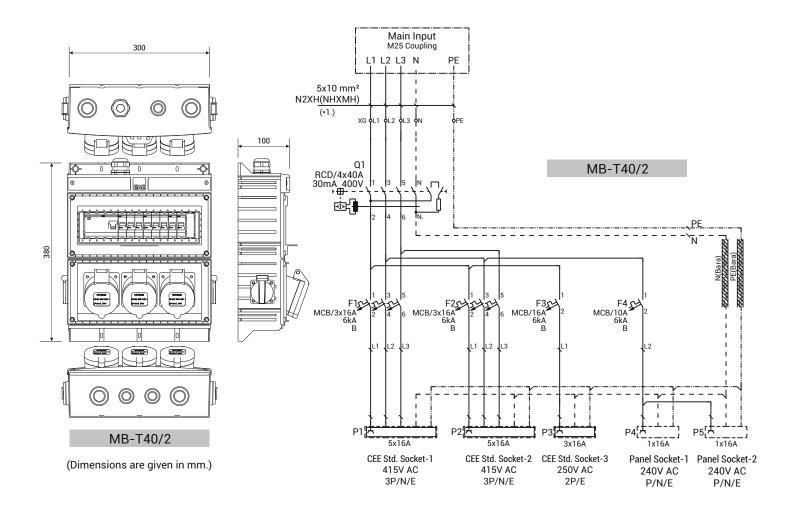
DIN Rail is available with the module. Padlock can be fitted.

Neutral and Earth : Designed Neutral (N) and Earth (PE) conductors are busbars.

Connecting terminals are available on it.



Product	Sockets	RCD 30mA	Circuit Breaker		Coupling	Dimensions (HxWxD)	Weight (kg/pc)	Order Code
MB-T40/2	1 pc. 3x16A 2P+E 2 pcs. 5x16A 3P+N+E 2 pcs. 1x16A P+N+E	4x40A	1P 3P 1P	1 pc. 16A/B, 6kA 2 pcs. 16A/B, 6kA 1 pc. 10A/B, 6kA	M25	380x300x100	3,320	3298956



- ■Supply cable is for recommendation purposes and not within the scope. Cable type and cross-section should be determined by taking into consideration the voltage drop, temperature and short circuit calculations.
- ■Receptacle combinations are manufactured with an option of "bottom cover -1" as a standard.





▶► RECEPTACLE COMBINATIONS and MCB DISTRIBUTION BOXES

▶ Receptacle Combinations - Input Module and Socket Mounted (Including Companents and Cabling)

Operating Voltage: : 230/400V AC

Maximum Current : 40A

Box : Plastic (ABS), Modular structure, IP42 Dimensions : H: 520mm, W: 300mm, D: 110mm

Sockets : 16A, 240-250V AC, Covered Type Panel complying with CEE Norm Machinery sockets.

Cable Inlet : 4 knock out slots for both at the Top and Bottom;

2 pcs. M20, 2 pcs. M25, 2 pcs. M32, 2 pcs. Convenient for M40 Coupling.

Supply Cable Diameter
Companents Area

: N2XH or NHXMH type cable is recommended on cross-sections stated on single line diagrams.

: 13 modules are designed as with breakable plate and transparent cover for Residual Current

Circuit Breaker (RCD) and Miniature Circuit Breaker (MCB). DIN Rail is available with the module.

Padlock can be fitted.

Input Module With Main Switch: The neutral switch and padlock plug in safety switch are of standard, and when required; 4 modules

suitable for the use of the main miniature circuit breaker (MCB) or cartridge fuse (aM), along with a

breakable plate, a transparent cover compartment and a DIN rail are available.

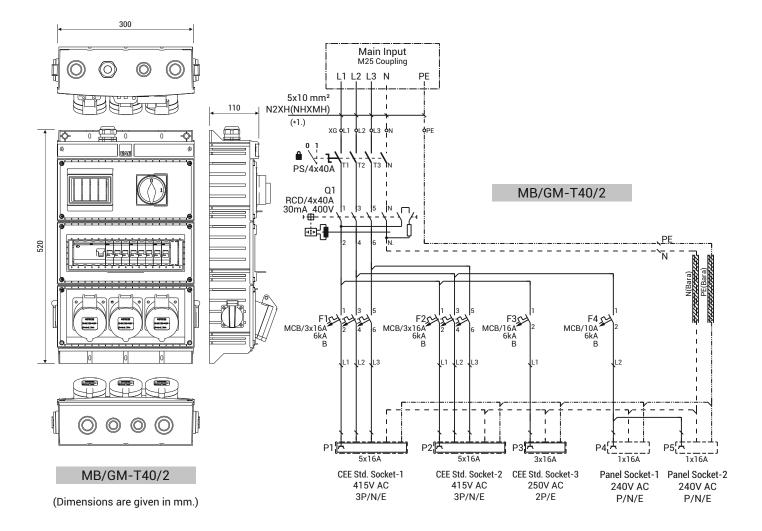
Neutral and Earth : Designed Neutral (N) and Earth (PE) conductors are busbars. Connecting terminals are available on it.



Product	Sockets	RCD 30mA		Circuit Breaker	S	afety Switch	Coupling	Weight (kg/pc)	Order Code
MB/GM-T40/2	1 pc. 3x16A 2P+E 2 pcs. 5x16A 3P+N+E 2 pcs. 1x16A P+N+E	4x40A	1P 3P 1P	1 pc. 16A/B, 6kA 2 pcs. 16A/B, 6kA 1 pc. 10A/B, 6kA	4P	4x40A, 0-1	M25	4,750	3298980

NOTE: Usage of the Cartridge Fuse (aM) slot or Miniature Circuit Breaker (MCB) in the Input Module is optional and not internally included.

Unless stated otherwise, Schuko type socket outlets, (1x16A, P+N+E) are manufactured as German type grounded sockets.



- ■Supply cable is for recommendation purposes and not within the scope. Cable type and cross-section should be determined by taking into consideration the voltage drop, temperature and short circuit calculations.
- ■Receptacle combinations are manufactured with an option of "bottom cover -1" as a standard.



▶► RECEPTACLE COMBINATIONS and MCB DISTRIBUTION BOXES

▶ Receptacle Combinations - Socket Mounted (Including Companents and Cabling)

Operating Voltage: : 230/400V AC

Maximum Current : 40A

Box : Plastic (ABS), Modular structure, IP42

Dimensions : Indicated on the table

Sockets : 16A, 240-250/415V AC, Covered Type Panel complying with CEE Norm Machinery sockets.

Cable Inlet : 4 knock out slots for both at the Top and Bottom;

2 pcs. M20, 2 pcs. M25, 2 pcs. M32, 2 pcs. Convenient for M40 Coupling.

Supply Cable Diameter

Companents Area

: N2XH or NHXMH type cable is recommended on cross-sections stated on single line diagrams.

13 modules are designed as with breakable plate and transparent cover for Residual Current

Circuit Breaker (RCD) and Miniature Circuit Breaker (MCB).

DIN Rail is available with the module.

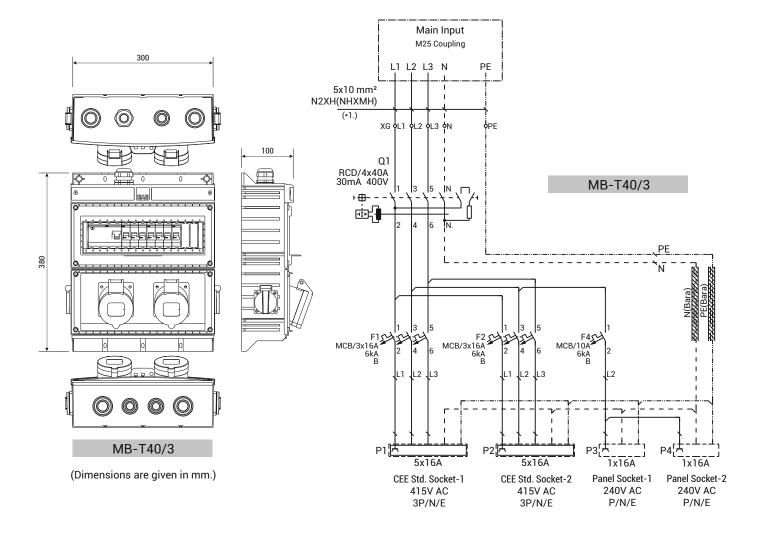
Padlock can be fitted.

Neutral and Earth : Designed Neutral (N) and Earth (PE) conductors are busbars.

Connecting terminals are available on it.



Product	Sockets	RCD 30mA	Circuit Breaker		Coupling	Dimensions (HxWxD)	Weight (kg/pc)	Order Code
MB-T40/3	2 pcs. 5x16A 3P+N+E 2 pcs. 1x16A P+N+E	4x40A	1P 3P	1 pc. 10A/B, 6kA 2 pcs. 16A/B, 6kA	M25	380x300x100	3,560	3298900



- ■Supply cable is for recommendation purposes and not within the scope. Cable type and cross-section should be determined by taking into consideration the voltage drop, temperature and short circuit calculations.
- ■Receptacle combinations are manufactured with an option of "bottom cover -1" as a standard.





▶► RECEPTACLE COMBINATIONS and MCB DISTRIBUTION BOXES

▶ Receptacle Combinations - Input Module and Socket Mounted (Including Companents and Cabling)

Operating Voltage: : 230/400V AC

Maximum Current : 40A

Box : Plastic (ABS), Modular structure, IP42 Dimensions : H: 520mm, W: 300mm, D: 110mm

Sockets : 16A, 240-250V AC, Covered Type Panel complying with CEE Norm Machinery sockets.

Cable Inlet : 4 knock out slots for both at the Top and Bottom;

2 pcs. M20, 2 pcs. M25, 2 pcs. M32, 2 pcs. Convenient for M40 Coupling.

Supply Cable Diameter
Companents Area

: N2XH or NHXMH type cable is recommended on cross-sections stated on single line diagrams.

: 13 modules are designed as with breakable plate and transparent cover for Residual Current
Circuit Breaker (RCD) and Miniature Circuit Breaker (MCB). DIN Rail is available with the module.

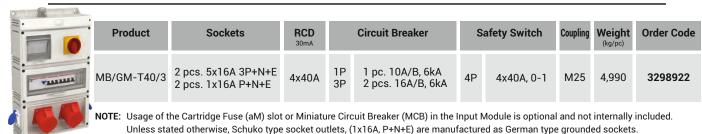
Padlock can be fitted.

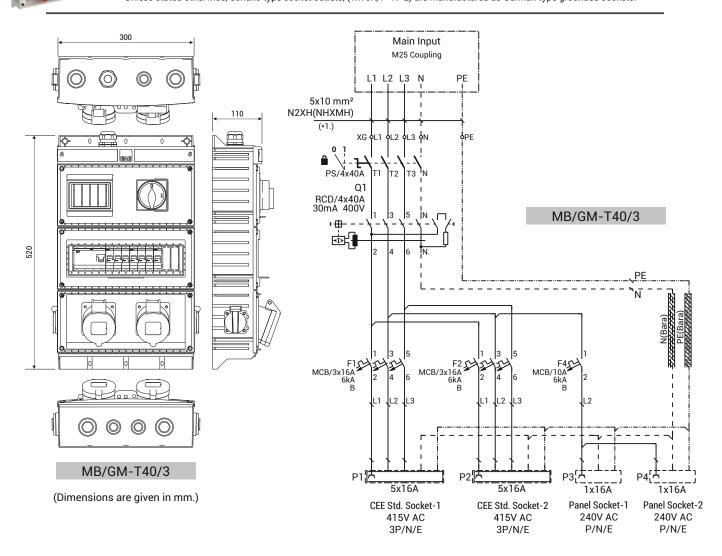
Input Module With Main Switch: The neutral switch and padlock plug in safety switch are of standard, and when required; 4 modules

suitable for the use of the main miniature circuit breaker (MCB) or cartridge fuse (aM), along with a

breakable plate, a transparent cover compartment and a DIN rail are available.

Neutral and Earth : Designed Neutral (N) and Earth (PE) conductors are busbars. Connecting terminals are available on it.





- ■Supply cable is for recommendation purposes and not within the scope. Cable type and cross-section should be determined by taking into consideration the voltage drop, temperature and short circuit calculations.
- ■Receptacle combinations are manufactured with an option of "bottom cover -1" as a standard.



► RECEPTACLE COMBINATIONS and MCB DISTRIBUTION BOXES

▶ Receptacle Combinations - Socket Mounted (Including Companents and Cabling)

: 230/400V AC **Operating Voltage:**

Maximum Current :63A

: Plastic (ABS), Modular structure, IP42 Box

Dimensions : Indicated on the table

Sockets : 16A-32A, 240-250/415V AC, Covered Type Panel complying with CEE Norm Machinery sockets.

Cable Inlet : 4 knock out slots for both at the Top and Bottom;

2 pcs. M20, 2 pcs. M25, 2 pcs. M32, 2 pcs. Convenient for M40 Coupling.

Supply Cable Diameter : N2XH or NHXMH type cable is recommended on cross-sections stated on single line diagrams. **Companents Area**

: 13 modules are designed as with breakable plate and transparent cover for Residual Current

Circuit Breaker (RCD) and Miniature Circuit Breaker (MCB). DIN Rail is available with the module.

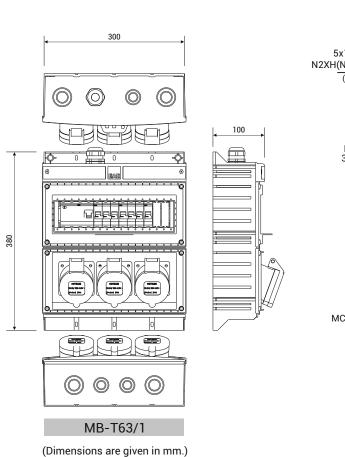
Padlock can be fitted.

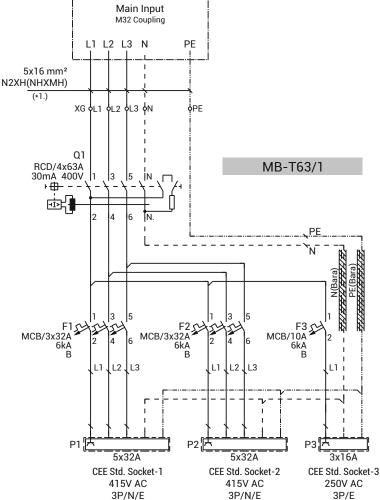
Neutral and Earth : Designed Neutral (N) and Earth (PE) conductors are busbars.

Connecting terminals are available on it.



Product	Sockets	RCD 30mA		Circuit Breaker	Coupling	Dimensions (HxWxD)	Weight (kg/pc)	Order Code
MB-T63/1	1 pc. 3x16A 2P+E 2 pcs. 5x32A 3P+N+E	4x63A	1P 3P	1 pc 16A/B, 6kA 2 pcs. 32A/B, 6kA	M32	380x300x100	3,400	3298896





- ■Supply cable is for recommendation purposes and not within the scope. Cable type and cross-section should be determined by taking into consideration the voltage drop, temperature and short circuit calculations.
- ■Receptacle combinations are manufactured with an option of "bottom cover -1" as a standard.



▶▶ RECEPTACLE COMBINATIONS and MCB DISTRIBUTION BOXES

▶ Receptacle Combinations - Input Module and Socket Mounted (Including Companents and Cabling)

Operating Voltage: : 230/400V AC

Maximum Current : 63A

Box : Plastic (ABS), Modular structure, IP42 Dimensions : H: 520mm, W: 300mm, D: 110mm

Sockets : 16A, 240-250V AC, Covered Type Panel complying with CEE Norm Machinery sockets.

Cable Inlet : 4 knock out slots for both at the Top and Bottom;

2 pcs. M20, 2 pcs. M25, 2 pcs. M32, 2 pcs. Convenient for M40 Coupling.

Supply Cable Diameter
Companents Area

: N2XH or NHXMH type cable is recommended on cross-sections stated on single line diagrams.

: 13 modules are designed as with breakable plate and transparent cover for Residual Current

Circuit Breaker (RCD) and Miniature Circuit Breaker (MCB). DIN Rail is available with the module.

Padlock can be fitted.

Input Module With Main Switch: The neutral switch and padlock plug in safety switch are of standard, and when required; 4 modules

suitable for the use of the main miniature circuit breaker (MCB) or cartridge fuse (aM), along with a

breakable plate, a transparent cover compartment and a DIN rail are available.

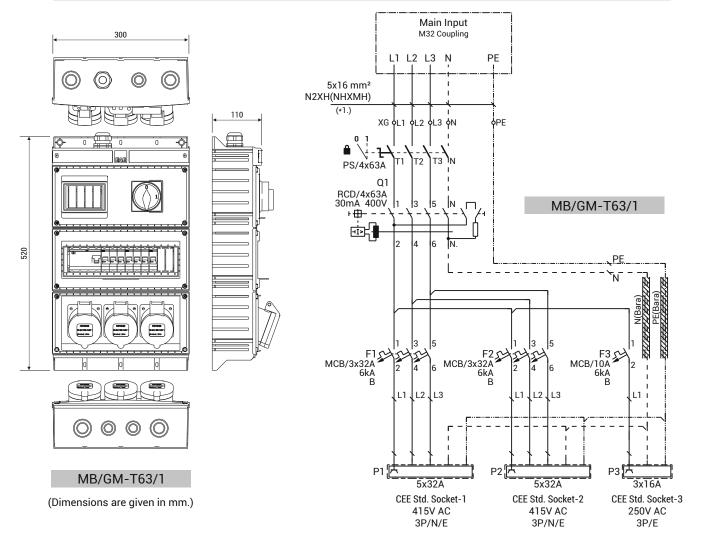
Neutral and Earth : Designed Neutral (N) and Earth (PE) conductors are busbars. Connecting terminals are available on it.



Product	Sockets	RCD 30mA	Circuit Breaker		Safety Switch		Coupling	Weight (kg/pc)	Order Code
MB/GM-T63/1	1 pc. 3x16A 2P+E 2 pcs. 5x32A 3P+N+E	4x63A	1P 3P	1 pc. 16A/B, 6kA 2 pcs. 32A/B, 6kA	4P	4x63A, 0-1	M32	4,850	3298916

NOTE: Usage of the Cartridge Fuse (aM) slot or Miniature Circuit Breaker (MCB) in the Input Module is optional and not internally included.

Unless stated otherwise, Schuko type socket outlets, (1x16A, P+N+E) are manufactured as German type grounded sockets.



- ■Supply cable is for recommendation purposes and not within the scope. Cable type and cross-section should be determined by taking into consideration the voltage drop, temperature and short circuit calculations.
- ■Receptacle combinations are manufactured with an option of "bottom cover -1" as a standard.



▶▶ RECEPTACLE COMBINATIONS and MCB DISTRIBUTION BOXES

▶ Receptacle Combinations - Socket Mounted (Including Companents and Cabling)

Operating Voltage: : 230/400V AC

Maximum Current : 63A

Box : Plastic (ABS), Modular structure, IP42

Dimensions : Indicated on the table

Sockets : 16A-32A, 240-250/415V AC, Covered Type Panel complying with CEE Norm Machinery sockets.

Cable Inlet : 4 knock out slots for both at the Top and Bottom;

2 pcs. M20, 2 pcs. M25, 2 pcs. M32, 2 pcs. Convenient for M40 Coupling.

Supply Cable Diameter : N2XH or NHXMH type cable is recommended on cross-sections stated on single line diagrams.

Companents Area : 13 modules are designed as with breakable plate and transparent cover for Residual Current

Circuit Breaker (RCD) and Miniature Circuit Breaker (MCB).

DIN Rail is available with the module.

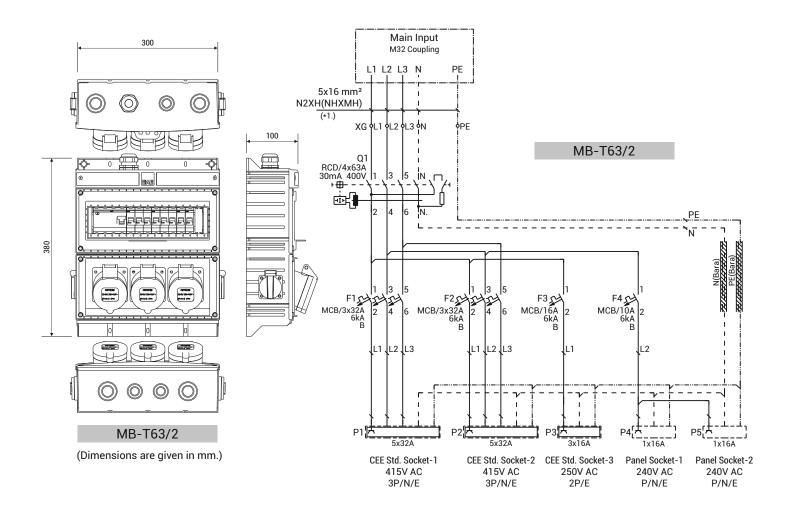
Padlock can be fitted.

Neutral and Earth : Designed Neutral (N) and Earth (PE) conductors are busbars.

Connecting terminals are available on it.



Product	Sockets	RCD 30mA	Circuit Breaker		Coupling	Dimensions (HxWxD)	Weight (kg/pc)	Order Code
MB-T63/2	1 pc. 3x16A 2P+E 2 pcs. 5x32A 3P+N+E 2 pcs. 1x16A P+N+E	4x63A	1P 3P 1P	1 pc. 16A/B, 6kA 2 pcs. 32A/B, 6kA 1 pc. 10A/B, 6kA	M32	380x300x100	3,575	3298957



- ■Supply cable is for recommendation purposes and not within the scope. Cable type and cross-section should be determined by taking into consideration the voltage drop, temperature and short circuit calculations.
- ■Receptacle combinations are manufactured with an option of "bottom cover -1" as a standard.





▶► RECEPTACLE COMBINATIONS and MCB DISTRIBUTION BOXES

▶ Receptacle Combinations - Input Module and Socket Mounted (Including Companents and Cabling)

Operating Voltage: : 230/400V AC

Maximum Current : 63A

Box : Plastic (ABS), Modular structure, IP42 Dimensions : H: 520mm, W: 300mm, D: 110mm

Sockets : 16A, 240-250V AC, Covered Type Panel complying with CEE Norm Machinery sockets.

Cable Inlet : 4 knock out slots for both at the Top and Bottom;

2 pcs. M20, 2 pcs. M25, 2 pcs. M32, 2 pcs. Convenient for M40 Coupling.

Supply Cable Diameter
Companents Area

: N2XH or NHXMH type cable is recommended on cross-sections stated on single line diagrams.

: 13 modules are designed as with breakable plate and transparent cover for Residual Current

Circuit Breaker (RCD) and Miniature Circuit Breaker (MCB). DIN Rail is available with the module.

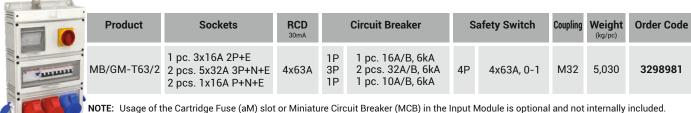
Padlock can be fitted.

Input Module With Main Switch: The neutral switch and padlock plug in safety switch are of standard, and when required; 4 modules

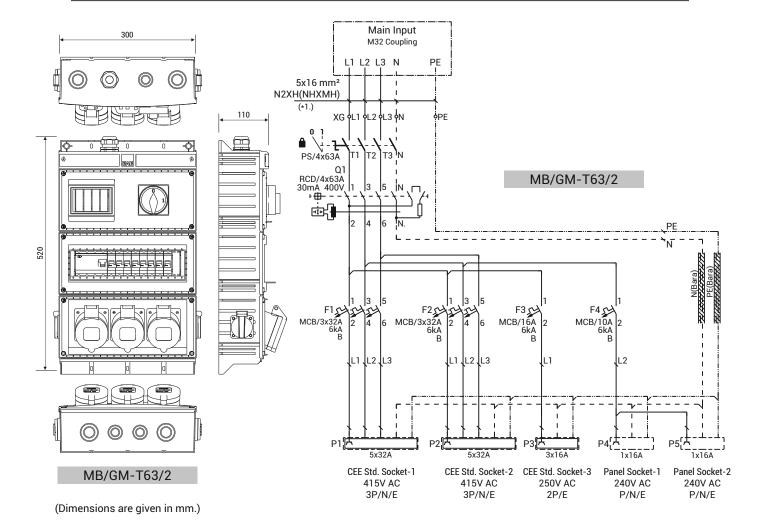
suitable for the use of the main miniature circuit breaker (MCB) or cartridge fuse (aM), along with a

breakable plate, a transparent cover compartment and a DIN rail are available.

Neutral and Earth : Designed Neutral (N) and Earth (PE) conductors are busbars. Connecting terminals are available on it.



NOTE: Usage of the Cartridge Fuse (aM) slot or Miniature Circuit Breaker (MCB) in the Input Module is optional and not internally included Unless stated otherwise, Schuko type socket outlets, (1x16A, P+N+E) are manufactured as German type grounded sockets.



- ■Supply cable is for recommendation purposes and not within the scope. Cable type and cross-section should be determined by taking into consideration the voltage drop, temperature and short circuit calculations.
- ■Receptacle combinations are manufactured with an option of "bottom cover -1" as a standard.



▶ RECEPTACLE COMBINATIONS and MCB DISTRIBUTION BOXES

▶ Receptacle Combinations - Socket Mounted (Including Companents and Cabling)

Operating Voltage: : 230/400V AC

Maximum Current : 63A

Companents Area

Box : Plastic (ABS), Modular structure, IP42

Dimensions : Indicated on the table

Sockets : 16A-32A, 240-250/415V AC, Covered Type Panel complying with CEE Norm Machinery sockets.

Cable Inlet : 4 knock out slots for both at the Top and Bottom;

2 pcs. M20, 2 pcs. M25, 2 pcs. M32, 2 pcs. Convenient for M40 Coupling.

Supply Cable Diameter : N2XH or NHXMH type cable is recommended on cross-sections stated on single line diagrams.

: 13 modules are designed as with breakable plate and transparent cover for Residual Current

Circuit Breaker (RCD) and Miniature Circuit Breaker (MCB).

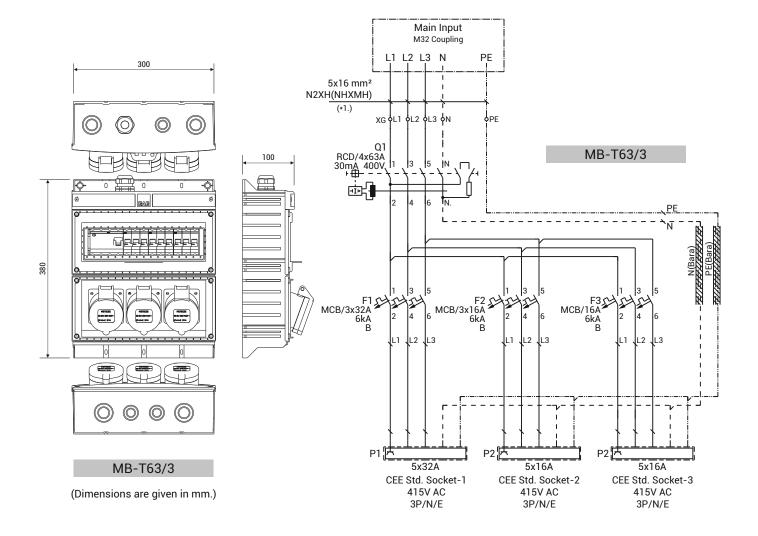
DIN Rail is available with the module.

Padlock can be fitted.

Neutral and Earth : Designed Neutral (N) and Earth (PE) conductors are busbars.

Connecting terminals are available on it.





- ■Supply cable is for recommendation purposes and not within the scope. Cable type and cross-section should be determined by taking into consideration the voltage drop, temperature and short circuit calculations.
- ■Receptacle combinations are manufactured with an option of "bottom cover -1" as a standard.



▶ RECEPTACLE COMBINATIONS and MCB DISTRIBUTION BOXES

▶ Receptacle Combinations - Input Module and Socket Mounted (Including Companents and Cabling)

Operating Voltage: : 230/400V AC

Maximum Current : 63A

Box : Plastic (ABS), Modular structure, IP42
Dimensions : H: 520mm, W: 300mm, D: 110mm

Sockets : 16A, 240-250V AC, Covered Type Panel complying with CEE Norm Machinery sockets.

Cable Inlet : 4 knock out slots for both at the Top and Bottom;

2 pcs. M20, 2 pcs. M25, 2 pcs. M32, 2 pcs. Convenient for M40 Coupling.

Supply Cable Diameter : N2XH or NHXMH type cable is recommended on cross-sections stated on single line diagrams.
Companents Area : 13 modules are designed as with breakable plate and transparent cover for Residual Current

Circuit Breaker (RCD) and Miniature Circuit Breaker (MCB). DIN Rail is available with the module.

Padlock can be fitted.

Input Module With Main Switch: The neutral switch and padlock plug in safety switch are of standard, and when required; 4 modules

suitable for the use of the main miniature circuit breaker (MCB) or cartridge fuse (aM), along with a

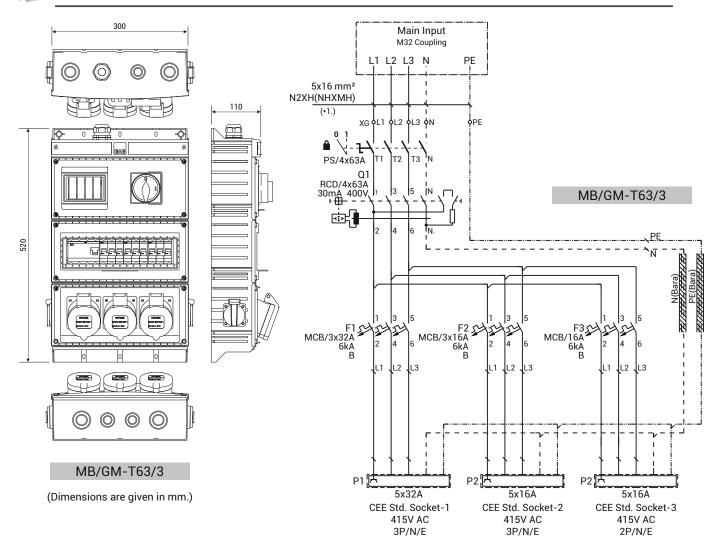
breakable plate, a transparent cover compartment and a DIN rail are available.

Neutral and Earth : Designed Neutral (N) and Earth (PE) conductors are busbars. Connecting terminals are available on it.



Product	Sockets	RCD 30mA	Circuit Breaker		Safety Switch		Coupling	Weight (kg/pc)	Order Code
MB/GM-T63/3	2 pcs. 5x16A 3P+N+E 1 pc. 5x32A 3P+N+E	4x63A	3P 3P	2 pcs. 16A/B, 6kA 1 pc. 32A/B, 6kA	4P	4x63A, 0-1	M32	5,030	3298917

NOTE: Usage of the Cartridge Fuse (aM) slot or Miniature Circuit Breaker (MCB) in the Input Module is optional and not internally included.



- ■Supply cable is for recommendation purposes and not within the scope. Cable type and cross-section should be determined by taking into consideration the voltage drop, temperature and short circuit calculations.
- ■Receptacle combinations are manufactured with an option of "bottom cover -1" as a standard.



▶► RECEPTACLE COMBINATIONS and MCB DISTRIBUTION BOXES

▶ Receptacle Combinations - Socket Mounted (Including Companents and Cabling)

Operating Voltage: : 230/400V AC

Maximum Current : 63A

Box : Plastic (ABS), Modular structure, IP42

Dimensions : Indicated on the table

Sockets : 16A-32A, 240-250/415V AC, Covered Type Panel complying with CEE Norm Machinery sockets.

Cable Inlet : 4 knock out slots for both at the Top and Bottom;

2 pcs. M20, 2 pcs. M25, 2 pcs. M32, 2 pcs. Convenient for M40 Coupling.

Supply Cable Diameter : N2XH or NHXMH type cable is recommended on cross-sections stated on single line diagrams.

Companents Area : 13 modules are designed as with breakable plate and transparent cover for Residual Current

Circuit Breaker (RCD) and Miniature Circuit Breaker (MCB).

DIN Rail is available with the module.

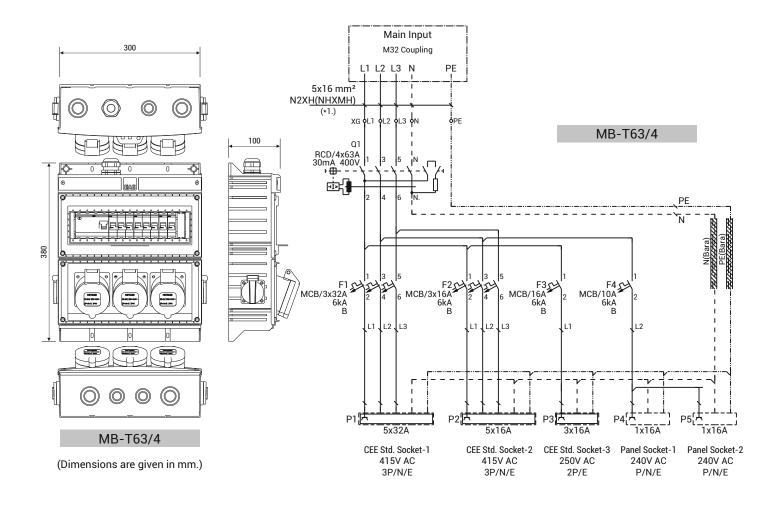
Padlock can be fitted.

Neutral and Earth : Designed Neutral (N) and Earth (PE) conductors are busbars.

Connecting terminals are available on it.



Product	Sockets	RCD 30mA		Circuit Breaker	Coupling	Dimensions (HxWxD) (mm)	Weight (kg/pc)	Order Code
MB-T63/4	1 pc. 3x16A 2P+E 1 pc. 5x32A 3P+N+E 1 pc. 5x16A 3P+N+E 2 pcs. 1x16A P+N+E	4x63A	3P 3P 1P 1P	1 pc. 16A/B, 6kA 1 pc. 32A/B, 6kA 1 pc. 10A/B, 6kA 1 pc. 16A/B, 6kA	M25	380x300x100	3,600	3298972



- ■Supply cable is for recommendation purposes and not within the scope. Cable type and cross-section should be determined by taking into consideration the voltage drop, temperature and short circuit calculations.
- ■Receptacle combinations are manufactured with an option of "bottom cover -1" as a standard.



▶ RECEPTACLE COMBINATIONS and MCB DISTRIBUTION BOXES

▶ Receptacle Combinations - Input Module and Socket Mounted (Including Companents and Cabling)

Operating Voltage: : 230/400V AC

Maximum Current : 63A

Box : Plastic (ABS), Modular structure, IP42 Dimensions : H: 520mm, W: 300mm, D: 110mm

Sockets : 16A, 240-250V AC, Covered Type Panel complying with CEE Norm Machinery sockets.

Cable Inlet : 4 knock out slots for both at the Top and Bottom;

2 pcs. M20, 2 pcs. M25, 2 pcs. M32, 2 pcs. Convenient for M40 Coupling.

Supply Cable Diameter
Companents Area

: N2XH or NHXMH type cable is recommended on cross-sections stated on single line diagrams.

: 13 modules are designed as with breakable plate and transparent cover for Residual Current

Circuit Breaker (RCD) and Miniature Circuit Breaker (MCB). DIN Rail is available with the module.

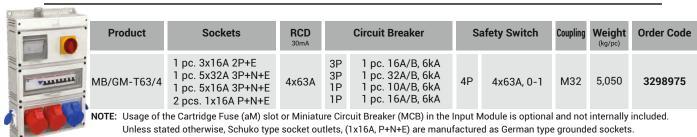
Padlock can be fitted.

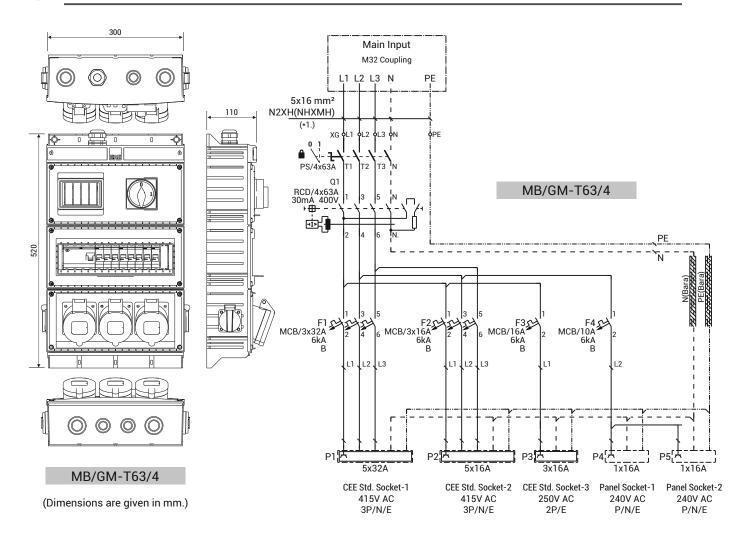
Input Module With Main Switch: The neutral switch and padlock plug in safety switch are of standard, and when required; 4 modules

suitable for the use of the main miniature circuit breaker (MCB) or cartridge fuse (aM), along with a

breakable plate, a transparent cover compartment and a DIN rail are available.

Neutral and Earth : Designed Neutral (N) and Earth (PE) conductors are busbars. Connecting terminals are available on it.





- ■Supply cable is for recommendation purposes and not within the scope. Cable type and cross-section should be determined by taking into consideration the voltage drop, temperature and short circuit calculations.
- ■Receptacle combinations are manufactured with an option of "bottom cover -1" as a standard.





▶ RECEPTACLE COMBINATIONS and MCB DISTRIBUTION BOXES

► Receptacle Combinations - Socket Mounted (Including Companents and Cabling)

Operating Voltage: : 230/400V AC

Maximum Current : 80A

Box : Plastic (ABS), Modular structure, IP42

Dimensions : Indicated on the table

Sockets : 16A-63A, 240-250/415V AC, Covered Type Panel complying with CEE Norm Machinery sockets.

Cable Inlet : 4 knock out slots for both at the Top and Bottom;

2 pcs. M20, 2 pcs. M25, 2 pcs. M32, 2 pcs. Convenient for M40 Coupling.

Supply Cable Diameter : N2XH or NHXMH type cable is recommended on cross-sections stated on single line diagrams.

Companents Area : 13 modules are designed as with breakable plate and transparent cover for Residual Current

Circuit Breaker (RCD) and Miniature Circuit Breaker (MCB).

DIN Rail is available with the module.

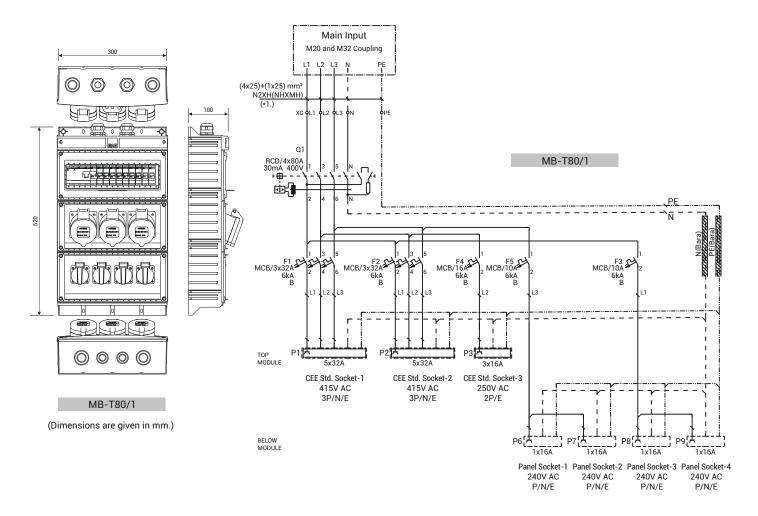
Padlock can be fitted.

Neutral and Earth : Designed Neutral (N) and Earth (PE) conductors are busbars.

Connecting terminals are available on it.



Product	Sockets	RCD 30mA	Circuit Breaker		Coupling	Dimensions (HxWxD)	Weight (kg/pc)	Order Code
MB-T80/1	1 pc. 3x16A 2P+E 2 pcs. 5x32A 3P+N+E 4 pcs. 1x16A P+N+E	4x80A	1P 3P 1P	1 pc. 16A/B, 6kA 2 pcs. 32A/B, 6kA 2 pcs. 10A/B, 6kA	M32 M20	520x300x100	4,845	3298970



- ■Supply cable is for recommendation purposes and not within the scope. Cable type and cross-section should be determined by taking into consideration the voltage drop, temperature and short circuit calculations.
- ■Receptacle combinations are manufactured with an option of "bottom cover -1" as a standard.





▶► RECEPTACLE COMBINATIONS and MCB DISTRIBUTION BOXES

▶ Receptacle Combinations - Input Module and Socket Mounted (Including Companents and Cabling)

Operating Voltage: : 230/400V AC

Maximum Current : 80A

Box : Plastic (ABS), Modular structure, IP42
Dimensions : H: 658mm, W: 300mm, D: 110mm

Sockets : 16A, 240-250V AC, Covered Type Panel complying with CEE Norm Machinery sockets.

Cable Inlet : 4 knock out slots for both at the Top and Bottom;

2 pcs. M20, 2 pcs. M25, 2 pcs. M32, 2 pcs. Convenient for M40 Coupling.

Supply Cable Diameter
Companents Area

: N2XH or NHXMH type cable is recommended on cross-sections stated on single line diagrams.

: 13 modules are designed as with breakable plate and transparent cover for Residual Current

Circuit Breaker (RCD) and Miniature Circuit Breaker (MCB). DIN Rail is available with the module.

Padlock can be fitted.

Input Module With Main Switch: The neutral switch and padlock plug in safety switch are of standard, and when required; 4 modules

suitable for the use of the main miniature circuit breaker (MCB) or cartridge fuse (aM), along with a

breakable plate, a transparent cover compartment and a DIN rail are available.

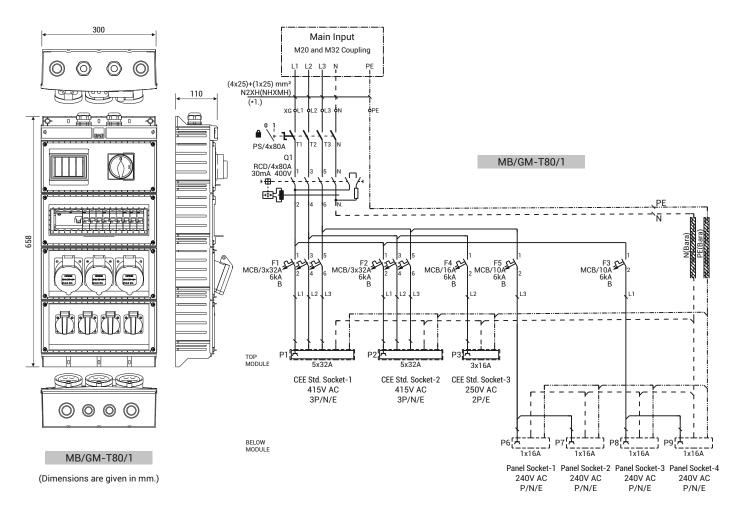
Neutral and Earth : Designed Neutral (N) and Earth (PE) conductors are busbars. Connecting terminals are available on it.



	Product	Sockets	RCD 30mA	Circuit Breaker		Safety Switch		Coupling	Weight (kg/pc)	Order Code
:	MB/GM-T80/1	1 pc. 3x16A 2P+E 2 pcs. 5x32A 3P+N+E 4 pcs. 1x16A P+N+E	4x80A	1P 3P 1P	1 pc. 16A/B, 6kA 2 pcs. 32A/B, 6kA 2 pcs. 10A/B, 6kA	4P	4x80A, 0-1	M32 M20	6,650	3298982

NOTE: Usage of the Cartridge Fuse (aM) slot or Miniature Circuit Breaker (MCB) in the Input Module is optional and not internally included.

Unless stated otherwise, Schuko type socket outlets, (1x16A, P+N+E) are manufactured as German type grounded sockets.



- ■Supply cable is for recommendation purposes and not within the scope. Cable type and cross-section should be determined by taking into consideration the voltage drop, temperature and short circuit calculations.
- ■Receptacle combinations are manufactured with an option of "bottom cover -1" as a standard.



▶▶ RECEPTACLE COMBINATIONS and MCB DISTRIBUTION BOXES

▶ Receptacle Combinations - Socket Mounted (Including Companents and Cabling)

Operating Voltage: : 230/400V AC

Maximum Current : 80A

Companents Area

Box : Plastic (ABS), Modular structure, IP42

Dimensions : Indicated on the table

Sockets : 16A-63A, 240-250/415V AC, Covered Type Panel complying with CEE Norm Machinery sockets.

Cable Inlet : 4 knock out slots for both at the Top and Bottom;

2 pcs. M20, 2 pcs. M25, 2 pcs. M32, 2 pcs. Convenient for M40 Coupling.

Supply Cable Diameter : N2XH or NHXMH type cable is recommended on cross-sections stated on single line diagrams.

: 13 modules are designed as with breakable plate and transparent cover for Residual Current

Circuit Breaker (RCD) and Miniature Circuit Breaker (MCB).

DIN Rail is available with the module.

Padlock can be fitted.

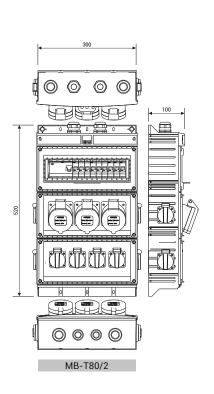
Neutral and Earth : Designed Neutral (N) and Earth (PE) conductors are busbars.

Connecting terminals are available on it.

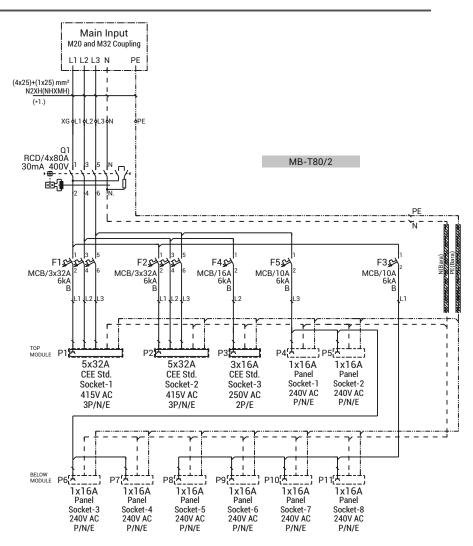


Product	Sockets	RCD 30mA	Circuit Breaker		Coupling	Dimensions (HxWxD)	Weight (kg/pc)	Order Code
MB-T80/2	1 pc. 3x16A 2P+E 2 pcs. 5x32A 3P+N+E 8 pcs. 1x16A P+N+E	4x80A	1P 3P 1P	1 pc. 16A/B, 6kA 2 pcs. 32A/B, 6kA 2 pcs. 10A/B, 6kA	M32 M20	520x300x100	3,590	3298968

NOTE: Unless stated otherwise, Schuko type socket outlets, (1x16A, P+N+E) are manufactured as German type grounded sockets.



(Dimensions are given in mm.)



- ■Supply cable is for recommendation purposes and not within the scope. Cable type and cross-section should be determined by taking into consideration the voltage drop, temperature and short circuit calculations.
- ■Receptacle combinations are manufactured with an option of "bottom cover -1" as a standard.



► RECEPTACLE COMBINATIONS and MCB DISTRIBUTION BOXES

▶ Receptacle Combinations - Input Module and Socket Mounted (Including Companents and Cabling)

Operating Voltage: : 230/400V AC

Maximum Current : 80A

Box : Plastic (ABS), Modular structure, IP42 Dimensions : H: 658mm, W: 300mm, D: 110mm

Sockets : 16A, 240-250V AC, Covered Type Panel complying with CEE Norm Machinery sockets.

Cable Inlet : 4 knock out slots for both at the Top and Bottom;

2 pcs. M20, 2 pcs. M25, 2 pcs. M32, 2 pcs. Convenient for M40 Coupling.

Supply Cable Diameter
Companents Area

: N2XH or NHXMH type cable is recommended on cross-sections stated on single line diagrams.

: 13 modules are designed as with breakable plate and transparent cover for Residual Current

Circuit Breaker (RCD) and Miniature Circuit Breaker (MCB). DIN Rail is available with the module.

Padlock can be fitted.

Input Module With Main Switch: The neutral switch and padlock plug in safety switch are of standard, and when required; 4 modules

suitable for the use of the main miniature circuit breaker (MCB) or cartridge fuse (aM), along with a

breakable plate, a transparent cover compartment and a DIN rail are available.

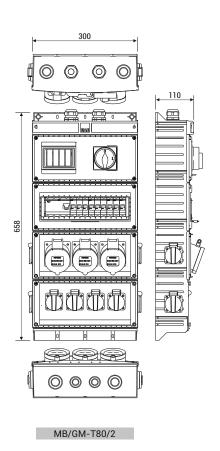
Neutral and Earth : Designed Neutral (N) and Earth (PE) conductors are busbars. Connecting terminals are available on it.



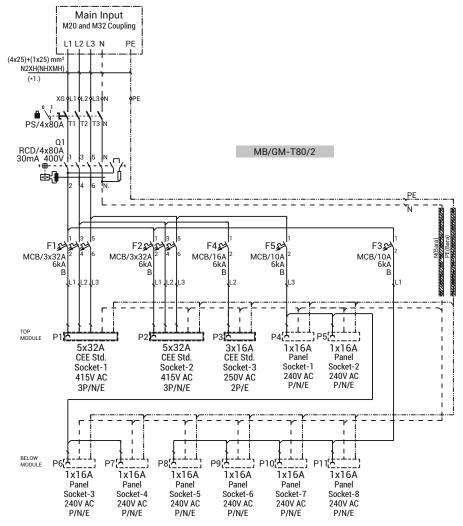
	Product	Sockets	RCD 30mA		Circuit Breaker	S	afety Switch	Coupling	Weight (kg/pc)	Order Code
•	MB/GM-T80/2	1 pc. 3x16A 2P+E 2 pc. 5x32A 3P+N+E 8 pcs. 1x16A P+N+E	4x80A	1P 3P 1P	1 pc. 16A/B, 6kA 2 pc. 32A/B, 6kA 2 pcs. 10A/B, 6kA	4P	4x80A, 0-1	M32 M20	5,390	3298983

NOTE: Usage of the Cartridge Fuse (aM) slot or Miniature Circuit Breaker (MCB) in the Input Module is optional and not internally included.

Unless stated otherwise, Schuko type socket outlets, (1x16A, P+N+E) are manufactured as German type grounded sockets.



(Dimensions are given in mm.)



■Supply cable is for recommendation purposes and not within the scope. Cable type and cross-section should be determined by taking into consideration the voltage drop, temperature and short circuit calculations.

■Receptacle combinations are manufactured with an option of "bottom cover -1" as a standard.



▶► RECEPTACLE COMBINATIONS and MCB DISTRIBUTION BOXES

▶ Receptacle Combinations - Socket Mounted (Including Companents and Cabling)

Operating Voltage: : 230/400V AC

Maximum Current : 80A

Companents Area

Box : Plastic (ABS), Modular structure, IP42

Dimensions : Indicated on the table

Sockets : 16A-63A, 240-250/415V AC, Covered Type Panel complying with CEE Norm Machinery sockets.

Cable Inlet : 4 knock out slots for both at the Top and Bottom;

2 pcs. M20, 2 pcs. M25, 2 pcs. M32, 2 pcs. Convenient for M40 Coupling.

Supply Cable Diameter : N2XH or NHXMH type cable is recommended on cross-sections stated on single line diagrams.

: 13 modules are designed as with breakable plate and transparent cover for Residual Current

Circuit Breaker (RCD) and Miniature Circuit Breaker (MCB).

DIN Rail is available with the module.

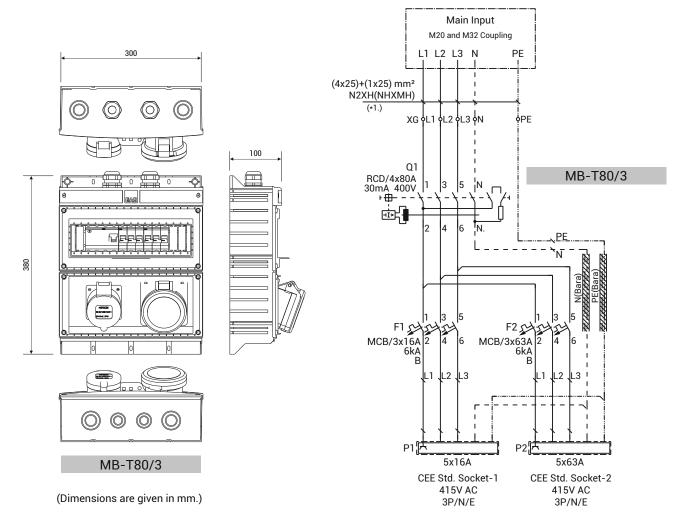
Padlock can be fitted.

Neutral and Earth : Designed Neutral (N) and Earth (PE) conductors are busbars.

Connecting terminals are available on it.



Product	Sockets	RCD 30mA		Circuit Breaker	Coupling	Dimensions (HxWxD) (mm)	Weight (kg/pc)	Order Code
MB-T80/3	1 pc. 5x16A 3P+N+E 1 pc. 5x63A 3P+N+E+p	4x80A	3P 3P	1 pc. 16A/B, 6kA 1 pc. 63A/B, 6kA	M32 M20	380x300x100	3,415	3298889



■In case of using 63A CEE Norm socket, "pilot contact" interlocking circuit should be applied. For details, please refer to page 60.

- ■Supply cable is for recommendation purposes and not within the scope. Cable type and cross-section should be determined by taking into consideration the voltage drop, temperature and short circuit calculations.
- ■Receptacle combinations are manufactured with an option of "bottom cover -1" as a standard.





▶► RECEPTACLE COMBINATIONS and MCB DISTRIBUTION BOXES

▶ Receptacle Combinations - Input Module and Socket Mounted (Including Companents and Cabling)

Operating Voltage: : 230/400V AC

Maximum Current : 80A

Box : Plastic (ABS), Modular structure, IP42 Dimensions : H: 520mm, W: 300mm, D: 110mm

Sockets : 16A, 240-250V AC, Covered Type Panel complying with CEE Norm Machinery sockets.

Cable Inlet : 4 knock out slots for both at the Top and Bottom;

2 pcs. M20, 2 pcs. M25, 2 pcs. M32, 2 pcs. Convenient for M40 Coupling.

Supply Cable Diameter
Companents Area

: N2XH or NHXMH type cable is recommended on cross-sections stated on single line diagrams.

: 13 modules are designed as with breakable plate and transparent cover for Residual Current

Circuit Breaker (RCD) and Miniature Circuit Breaker (MCB). DIN Rail is available with the module.

Padlock can be fitted

Input Module With Main Switch: The neutral switch and padlock plug in safety switch are of standard, and when required; 4 modules

suitable for the use of the main miniature circuit breaker (MCB) or cartridge fuse (aM), along with a

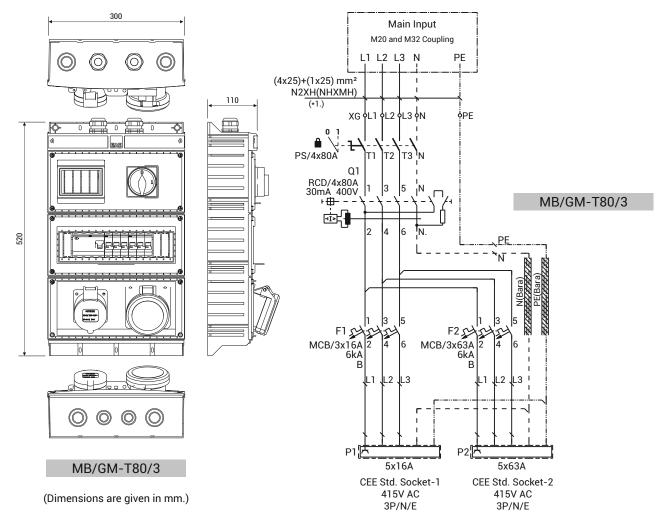
breakable plate, a transparent cover compartment and a DIN rail are available.

Neutral and Earth : Designed Neutral (N) and Earth (PE) conductors are busbars. Connecting terminals are available on it.



Product	Sockets	RCD 30mA		Circuit Breaker	S	afety Switch	Coupling	Weight (kg/pc)	Order Code
MB/GM-T80/3	1 pc. 5x16A 3P+N+E 1 pc. 5x63A 3P+N+E+p	4x80A	3P 3P	1 pc. 16A/B, 6kA 1 pc. 63A/B, 6kA	4P	4x80A, 0-1	M32 M20	5,220	3298911

NOTE: Usage of the Cartridge Fuse (aM) slot or Miniature Circuit Breaker (MCB) in the Input Module is optional and not internally included.



- ■In case of using 63A CEE Norm socket, "pilot contact" interlocking circuit should be applied. For details, please refer to page 60.
- ■Supply cable is for recommendation purposes and not within the scope. Cable type and cross-section should be determined by taking into consideration the voltage drop, temperature and short circuit calculations.
- ■Receptacle combinations are manufactured with an option of "bottom cover -1" as a standard.





► RECEPTACLE COMBINATIONS and MCB DISTRIBUTION BOXES

▶ Receptacle Combinations - Socket Mounted (Including Companents and Cabling)

Operating Voltage: : 230/400V AC

Maximum Current :80A

: Plastic (ABS), Modular structure, IP43 Box

Dimensions : Indicated on the table

Sockets : 16A-63A, 240-250/415V AC, Covered Type Panel complying with CEE Norm Machinery sockets.

: 4 knock out slots for both at the Top and Bottom; Cable Inlet

2 pcs. M20, 2 pcs. M25, 2 pcs. M32, 2 pcs. Convenient for M40 Coupling.

Supply Cable Diameter : N2XH or NHXMH type cable is recommended on cross-sections stated on single line diagrams. **Companents Area**

: 13 modules are designed as with breakable plate and transparent cover for Residual Current

Circuit Breaker (RCD) and Miniature Circuit Breaker (MCB). DIN Rail is available with the module.

Padlock can be fitted.

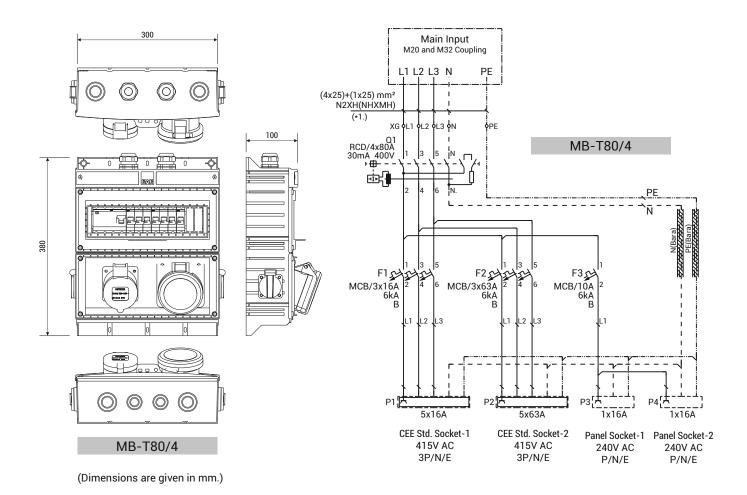
Neutral and Earth : Designed Neutral (N) and Earth (PE) conductors are busbars.

Connecting terminals are available on it.



Product	Sockets	RCD 30mA		Circuit Breaker	Coupling	Dimensions (HxWxD)	Weight (kg/pc)	Order Code
MB-T80/4	1 pc. 5x16A 3P+N+E 1 pc. 5x63A 3P+N+E+p 2 pcs. 1x16A P+N+E	4x80A	3P 3P 1P	1 pc. 16A/B, 6kA 1 pc. 63A/B, 6kA 1 pc. 10A/B, 6kA	M32 M20	380x300x100	3,315	3298932

NOTE: Unless stated otherwise, Schuko type socket outlets, (1x16A, P+N+E) are manufactured as German type grounded sockets.



■In case of using 63A CEE Norm socket, "pilot contact" interlocking circuit should be applied. For details, please refer to page 60.

- ■Supply cable is for recommendation purposes and not within the scope. Cable type and cross-section should be determined by taking into consideration the voltage drop, temperature and short circuit calculations.
- ■Receptacle combinations are manufactured with an option of "bottom cover -1" as a standard.





▶ RECEPTACLE COMBINATIONS and MCB DISTRIBUTION BOXES

▶ Receptacle Combinations - Input Module and Socket Mounted (Including Companents and Cabling)

Operating Voltage: : 230/400V AC

Maximum Current : 80A

Box : Plastic (ABS), Modular structure, IP42 Dimensions : H: 520mm, W: 300mm, D: 110mm

Sockets : 16A, 240-250V AC, Covered Type Panel complying with CEE Norm Machinery sockets.

Cable Inlet : 4 knock out slots for both at the Top and Bottom;

2 pcs. M20, 2 pcs. M25, 2 pcs. M32, 2 pcs. Convenient for M40 Coupling.

Supply Cable Diameter
Companents Area

: N2XH or NHXMH type cable is recommended on cross-sections stated on single line diagrams.

: 13 modules are designed as with breakable plate and transparent cover for Residual Current

Circuit Breaker (RCD) and Miniature Circuit Breaker (MCB). DIN Rail is available with the module.

Padlock can be fitted.

Input Module With Main Switch: The neutral switch and padlock plug in safety switch are of standard, and when required; 4 modules

suitable for the use of the main miniature circuit breaker (MCB) or cartridge fuse (aM), along with a

breakable plate, a transparent cover compartment and a DIN rail are available.

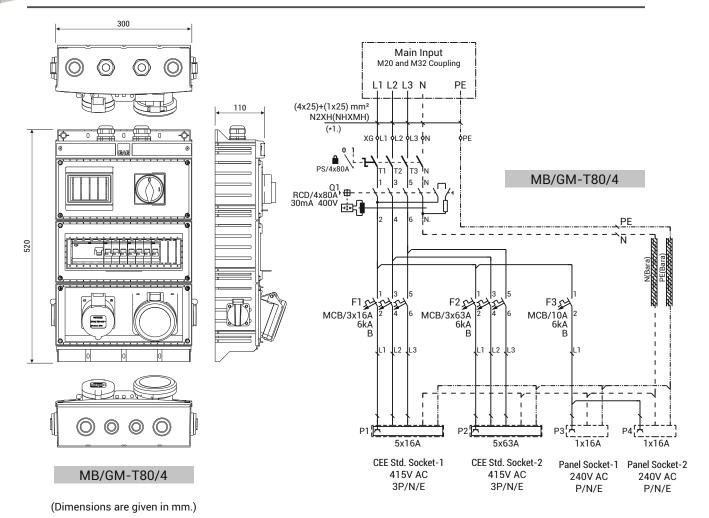
Neutral and Earth : Designed Neutral (N) and Earth (PE) conductors are busbars. Connecting terminals are available on it.



Product	Sockets	RCD 30mA		Circuit Breaker	S	afety Switch	Coupling	Weight (kg/pc)	Order Code
MB/GM-T80/4	1 pc. 5x16A 3P+N+E 1 pc. 5x63A 3P+N+E+p 2 pcs. 1x16A P+N+E	4x80A	3P 3P 1P	1 pc. 16A/B, 6kA 1 pc. 63A/B, 6kA 1 pc. 10A/B, 6kA	4P	4x80A, 0-1	M32 M20	5,120	3298984

NOTE: Usage of the Cartridge Fuse (aM) slot or Miniature Circuit Breaker (MCB) in the Input Module is optional and not internally included.

Unless stated otherwise, Schuko type socket outlets, (1x16A, P+N+E) are manufactured as German type grounded sockets.



■In case of using 63A CEE Norm socket, "pilot contact" interlocking circuit should be applied. For details, please refer to page 60.

- ■Supply cable is for recommendation purposes and not within the scope. Cable type and cross-section should be determined by taking into consideration the voltage drop, temperature and short circuit calculations.
- ■Receptacle combinations are manufactured with an option of "bottom cover -1" as a standard.



▶▶ RECEPTACLE COMBINATIONS and MCB DISTRIBUTION BOXES



EAE

▶ RECEPTACLE COMBINATIONS and MCB DISTRIBUTION BOXES





▶ RECEPTACLE COMBINATIONS and MCB DISTRIBUTION BOXES





▶▶ ACCESSORIES

►Trolley

Product	Description	Dimensions (HxWxD)	Weight (Kg)	Order Code
Multibox Trolley	Coated (RAL9005) metal construction, with metal frame and elastic base (125x40), complete with wheels.	1000x320x525	9	3114219



Note: Socket combination box and cable are only for visual purposes and symbolic. Not included within the price.

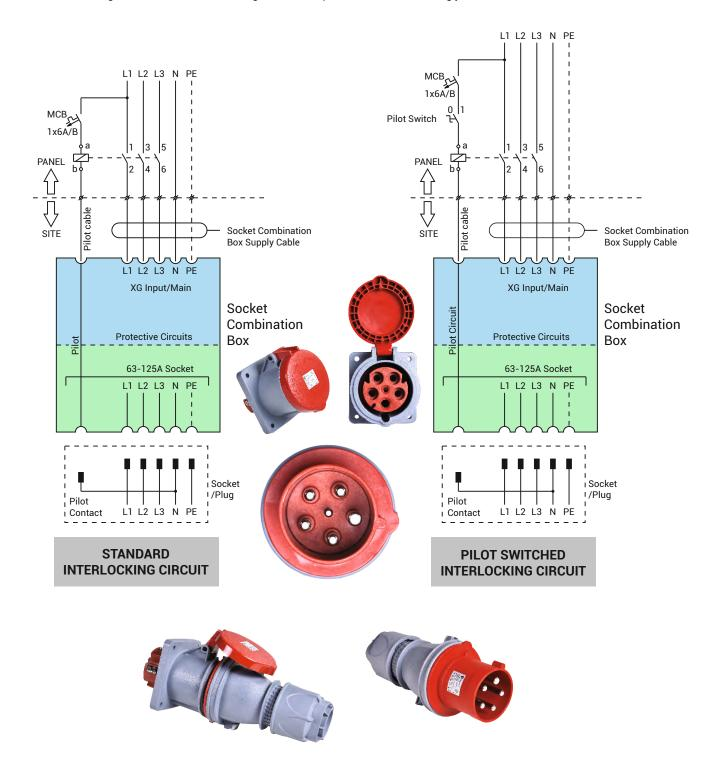


■Maximum 3 modules (430x300x100mm) of Socket Combination Box (MULTIBOX) can be attached on the trolley. Please contact us for customized dimensions and designs.



►►63A CEE NORM SOCKET AND PILOT CONTACT SYSTEM

The pilot contact is an auxiliary contact used for the purposes of performing electrical interlocking and ensuring the safety in products 63A – 125A. As it is the last contact point when the plug is inserted in the socket, it ensures that the circuit closes with a delay while the entire contacts are conducting and, as it is the last contact leaving the contact while the plug leaves the socket, it ensures that the circuit opens in advance. Therefore, it prevents the plug and socket inserted or leaving under load and thus further preventing the formation of an electric arc. In the products with pilot contact, the length of contacts is longer and therefore cannot provide protection against finger contact. This protection is ensured through electrical interlocking. For the safe operation of the system, a contactor with the appropriate current value together with one of the following circuits is required to be used accordingly.







CE DECLARATION OF CONFORMITY

Product Group E-Line Multibox Socket Combination and MCB Boxes

Manufacturer EAE Elektrik Asansor End. Insaat San. ve Tic. A.S.

Akcaburgaz Mahallesi, 3114. Sokak, No:10 34522 Esenyurt-Istanbul

The objects of the declaration described below is in conformity with the relevant Union harmonisation legislation. This declaration of conformity is issued under the sole responsibility of the manufacturer.

Standard:

EN 60670-24

Boxes and enclosures for electrical accessories for household and similar fixed electrical installations — Part 24: Particular requirements for enclosures for housing protective devices and other power dissipating electrical equipment.

CE - Directive

2014/35/EU "The Low Voltage Directive"

Technical Document Preparation Official:

EAE Elektrik Asansor End. Insaat San. ve Tic. A.S. Akcaburgaz Mahallesi, 3114. Sokak, No:10 34522 Esenyurt-Istanbul

Emre GÜRLEYEN

Date

Document Authorized Signatory

03.02.2021

Elif Gamze KAYA OK Deputy General Manager







	Pcs.			
List				
Parts List	Туре			 . ture .
	Serial No	Company	Project Project No	Name Date Date Signature:
				EAE







	Pcs.			
Parts List	Туре		 ON	Name : Date : Signature :
	Serial No	Company	Project Project No	Name Date Signat
X	<u> ଊଁ </u>		- -	
				AE AE







Pcs.			
Туре			
Serial No	Company	Project Project No	Name : : Date : Signature :
			EAE

PRODUCT TYPES



BUSBAR ENERGY DISTRIBUTION SYSTEMS

CABLE TRAYS





TROLLEY BUSBAR ENERGY DISTRIBUTION SYSTEMS



INDOOR SOLUTIONS



SUPPORT SYSTEMS

Please visit our website for the updated version of our catalogues. www.eae.com.tr



CRERREZII VAREI CIKA FINI AN







EAE Elektrik A.S. Akcaburgaz Mahallesi, 3114. Sokak, No:10 34522 Esenyurt - Istanbul - TURKEY

Tel: +90 (212) 866 20 00 Fax: +90 (212) 886 24 20

Please visit our website for the updated version of our catalogs. www.eaeelectric.com



Catalogue 43-Eng. / Rev 05 1.000 Pcs. 05/02/2024

S.S. EAE has full right to make any revisions or changes on this catalogue without any prior notice.